(A Division of the University of Houston System)

Independent Auditor's Report and Financial Statements

August 31, 2019 and 2018



Internal Audit 05/21/20 1 of 79

HOUSTON PUBLIC MEDIA (A Division of the University of Houston System)

Table of Contents

	Page
Independent Auditor's Report	1
Management's Discussion and Analysis	4
Basic Financial Statements	
Statements of Net Position	12
Statements of Revenues, Expenses and Changes in Net Position	14
Statements of Cash Flows	15
Notes to Basic Financial Statements	17
Required Supplementary Information	
Schedule of Houston Public Media's Proportionate Share of the Net Pension Liability	42
Schedule of Houston Public Media's Contributions for Net Pension Liability	43
Schedule of Houston Public Media's Proportionate Share of the Net OPEB Liability	44
Schedule of Houston Public Media's Contributions for Other Postemployment Benefits	46
Supplementary Information	
Schedule 1 – Primary Institution Schedule of Functional Expenses – 2019	47
Schedule 2 – Component Unit (HPMF) Schedule of Functional Expenses – 2019	48
Schedule 3 – Primary Institution Schedule of Functional Expenses – 2018	49
Schedule 4 – Component Unit (HPMF) Schedule of Functional Expenses – 2018	50
Schedule 5 – Combining Schedule of Revenues and Expenses by Station – 2019	51

Internal Audit 05/21/20 2 of 79



Independent Auditor's Report

Board of Regents University of Houston System Houston, Texas

We have audited the accompanying financial statements of the business-type activities and the discretely presented component unit of Houston Public Media (the Stations), a division of the University of Houston System (the UH System), as of and for the years ended August 31, 2019 and 2018, and the related notes to the financial statements, which collectively comprise the Stations' basic financial statements as listed in the table of contents.

Management's Responsibility for the Financial Statements

Management is responsible for the preparation and fair presentation of these financial statements in accordance with accounting principles generally accepted in the United States of America; this includes the design, implementation and maintenance of internal control relevant to the preparation and fair presentation of financial statements that are free from material misstatement, whether due to fraud or error.

Auditor's Responsibility

Our responsibility is to express opinions on these financial statements based on our audits. We conducted our audits in accordance with auditing standards generally accepted in the United States of America. Those standards require that we plan and perform the audit to obtain reasonable assurance about whether the financial statements are free from material misstatement.

An audit involves performing procedures to obtain audit evidence about the amounts and disclosures in the financial statements. The procedures selected depend on the auditor's judgment, including the assessment of the risks of material misstatement of the financial statements, whether due to fraud or error. In making those risk assessments, the auditor considers internal control relevant to the entity's preparation and fair presentation of the financial statements in order to design audit procedures that are appropriate in the circumstances, but not for the purpose of expressing an opinion on the effectiveness of the entity's internal control. Accordingly, we express no such opinion. An audit also includes evaluating the appropriateness of accounting policies used and the reasonableness of significant accounting estimates made by management, as well as evaluating the overall presentation of the financial statements.



Board of Regents University of Houston System Page 2

We believe that the audit evidence we have obtained is sufficient and appropriate to provide a basis for our audit opinions.

Opinions

In our opinion, the financial statements referred to above present fairly, in all material respects, the respective financial position of the business-type activities and the discretely presented component unit of the Stations as of August 31, 2019 and 2018, and the respective changes in financial position and, where applicable, cash flows thereof for the years then ended in accordance with accounting principles generally accepted in the United States of America.

Emphasis of Matters

As discussed in Note 1, the financial statements present only the financial statements of the Stations, and do not purport to, and do not, present fairly the financial position of the UH System as of August 31, 2019 and 2018, the changes in its financial position or its cash flows for the years then ended, in accordance with accounting principles generally accepted in the United States of America. Our opinions are not modified with respect to this matter.

As discussed in Note 3 to the financial statements, the business-type activities of the Stations' 2018 financial statements have been restated to correct misstatements. Our opinion is not modified with respect to these matters.

Other Matters

Required Supplementary Information

Accounting principles generally accepted in the United States of America require that the management's discussion and analysis and pension and other postemployment benefit information listed in the table of contents be presented to supplement the basic financial statements. Such information, although not part of the basic financial statements, is required by the Governmental Accounting Standards Board, who considers it to be an essential part of financial reporting for placing the basic financial statements in an appropriate operational, economic or historical context. We have applied certain limited procedures to the required supplementary information in accordance with auditing standards generally accepted in the United States of America, which consisted of inquiries of management about the methods of preparing the information and comparing the information for consistency with management's responses to our inquiries, the basic financial statements and other knowledge we obtained during our audits of the basic financial statements. We do not express an opinion or provide any assurance on the information because the limited procedures do not provide us with sufficient evidence to express an opinion or provide any assurance.

Supplementary Information

Our audits were conducted for the purpose of forming opinions on the financial statements that collectively comprise the Stations' basic financial statements. The supplementary information as listed in the table of contents is presented for purposes of additional analysis and is not a required part of the basic financial statements.

Internal Audit 05/21/20 4 of 79

Board of Regents University of Houston System Page 3

The supplementary information is the responsibility of management and was derived from and relates directly to the underlying accounting and other records used to prepare the basic financial statements. Such information has been subjected to the auditing procedures applied in the audits of the basic financial statements and certain additional procedures, including comparing and reconciling such information directly to the underlying accounting and other records used to prepare the basic financial statements or to the basic financial statements themselves, and other additional procedures in accordance with auditing standards generally accepted in the United States of America. In our opinion, the supplementary information is fairly stated in all material respects in relation to the basic financial statements as a whole.

Houston, Texas March 10, 2020

BKD, LLP

Internal Audit 05/21/20 5 of 79

(A Division of the University of Houston System)

Management's Discussion and Analysis

Years Ended August 31, 2019 and 2018

Introduction

The following Management's Discussion and Analysis (MD&A) provides an overview of the activities and the financial position of Houston Public Media (the Stations), a division of the University of Houston (UH) System (the UH System), as of and for the years ended August 31, 2019 and 2018. This MD&A offers a summary of significant current year activities of the Stations, resulting changes in net position and currently known economic conditions and facts. This analysis should be read in conjunction with the Stations' financial statements and the notes to the financial statements. Responsibility of the financial statements, related note disclosures and MD&A rests with the Stations' management.

The Stations, licensed to the Board of Regents of the UH System, are located at the UH System's Central campus and are a division of UH. Houston Public Media Foundation (HPMF) is a legally separate and tax-exempt entity meeting all of the following criteria to be discretely presented as a component unit. These criteria are:

- The economic resources received or held by the separate organization are entirely or almost entirely for the direct benefit of the primary government, its component units or its constituents.
- The primary government, or its component units, is entitled to, or has the ability to otherwise access, a majority of the economic resources received or held by the separate organization.
- The economic resources received or held by an individual organization that the specific primary government, or its component units, is entitled to, or has the ability to otherwise access, are significant to that primary government.

Overview of the Financial Statements

The Stations herewith present their financial statements for fiscal years ended August 31, 2019 and 2018. The financial statements have been prepared in accordance with the standards of the Governmental Accounting Standards Board, which establishes accounting principles generally accepted in the United States of America for state and local governments. The three primary financial statements presented are the statement of net position; the statement of revenues, expenses and changes in net position; and the statement of cash flows. The information contained in the financial statements of the Stations is incorporated within the UH System's Annual Financial Report.

Financial Statements

The financial statements consist of the following:

The *statement of net position* reflects the Stations' assets, deferred outflows of resources, liabilities and deferred inflows of resources using the economic resources measurement focus and accrual basis of accounting, and represents the financial position as of the conclusion of the fiscal year. Net position is equal to assets and deferred outflows of resources minus liabilities and deferred inflows of resources. Unrestricted net position is available to the Stations for any lawful purpose. Unrestricted net position often has constraints imposed by management, which can be removed or modified. Net investment in capital assets represents the original acquisition value of capital assets, net of accumulated depreciation and outstanding debt obligations related to those capital assets. Restricted net position represents net position that can be utilized only in accordance with third-party imposed restrictions.

(A Division of the University of Houston System)

Management's Discussion and Analysis

Years Ended August 31, 2019 and 2018

The statement of revenues, expenses and changes in net position identifies operating revenues received by the Stations. Additionally, the operating expenses incurred by the Stations during the fiscal year are displayed. Any revenues or expenses resulting from other than operations would also be displayed on this statement.

The *statement of cash flows* reflects the inflows and outflows of cash and cash equivalents and shows the various cash activities by type, reconciling the beginning cash and cash equivalents amount to the ending cash and cash equivalents amount, which is shown on the statement of net position described above. In addition, this statement reconciles cash flows from operating activities to operating income (loss) on the statement of revenues, expenses and changes in net position described above.

This MD&A uses the prior fiscal year as a reference point in illustrating issues and trends for determining whether the Stations' financial health may have improved or deteriorated.

Condensed Financial Information

Summary of Net Position

		2019	2018	2017
			(restated)	(restated)
Assets:				
Current assets	\$	607,299	58,137	1,289,039
Capital assets, net		3,970,165	4,925,615	5,192,606
Other noncurrent assets	_	1,659,073	1,669,811	1,545,593
Total assets		6,236,537	6,653,563	8,027,238
Deferred outflows of resources – pension		5,003,842	581,094	769,441
Deferred outflows of resources – OPEB		6,761,092	21,342	
Total assets and deferred outflows of resources	\$_	18,001,471	7,255,999	8,796,679
Liabilities:				
Current liabilities	\$	1,164,325	5,228,599	9,374,357
Noncurrent liabilities		15,592,166	4,948,284	3,881,471
Total liabilities		16,756,491	10,176,883	13,255,828
Deferred inflows of resources – pension		715,205	950,811	443,210
Deferred inflows of resources – OPEB		2,900,922	452,518	<u> </u>
Total liabilities and deferred inflows of resources	\$_	20,372,618	11,580,212	13,699,038
Net position (deficit):				
Net investment in capital assets	\$	3,954,024	4,829,089	5,017,529
Restricted for endowment funds		1,659,073	1,669,811	1,545,593
Unrestricted deficit	_	(7,984,244)	(10,823,113)	(11,465,481)
Total net position (deficit)	\$	(2,371,147)	(4,324,213)	(4,902,359)

(A Division of the University of Houston System)

Management's Discussion and Analysis

Years Ended August 31, 2019 and 2018

Summary of Revenues, Expenses and Changes in Net Position

		2019	2018	2017
	_		(restated)	(restated)
Operating revenues	\$	26,241,679	24,063,699	22,849,266
Operating expenses	_	24,370,661	21,334,736	22,453,181
Operating income (loss)		1,871,018	2,728,963	396,085
Nonoperating income (loss):				
Endowment contributions (distributions)		(57,499)	1,205	(56,066)
Gain (loss) from endowment		46,761	123,013	161,864
Other nonoperating income	_	92,786	113,970	424,647
Change in net position	_	1,953,066	2,967,151	926,530
Net position (deficit), beginning of year,				
as previously reported		(4,324,213)	(8,690,910)	(5,828,889)
Adjustment applicable to prior years	_	<u> </u>	1,399,546	_
Net position (deficit), beginning of year,				
as restated	_	(4,324,213)	(7,291,364)	(5,828,889)
Net position (deficit), end of year	\$_	(2,371,147)	(4,324,213)	(4,902,359)

Operating revenues include sources that are primarily used to provide services to the Stations' viewers and listeners. The following schedule presents a summary and comparison of revenues for the fiscal years ended August 31, 2019, 2018 and 2017:

Revenues by Source		FY19		FY18		FY17	1	2019–201 Increase (Dec		2018–201 Increase (Dec	
Operating revenues:		(A) Amount	% of Total	(B) Amount	% of Total	(C) Amount	% of Total	(A-B) Amount	% of Total	(B-C) Amount	% of Total
	•			(restated)		(restated)				(restated)	
Contributions General support from the	\$	15,680,322	60%	12,861,682	53%	12,482,334	55%	2,818,640	129%	379,348	31%
UH System		3,352,847	13%	3,710,830	15%	3,477,018	15%	(357,983)	-16%	233,812	19%
Program underwriting		3,312,716	13%	3,278,399	14%	3,260,551	14%	34,317	2%	17,848	1%
Production service Corporation for Public		1,250,269	5%	640,543	3%	682,450	3%	609,726	28%	(41,907)	-3%
Broadcasting (CPB) grants		1,963,671	7%	2,157,791	9%	2,145,514	9%	(194,120)	-9%	12,277	1%
Special events		7,013	0%	9,014	0%	-	0%	(2,001)	0%	9,014	1%
Other	_	674,841	3%	1,405,440	6%	801,399	4%	(730,599)	-34%	604,041	50%
Total operating revenues	\$_	26,241,679	100%	24,063,699	100%	22,849,266	100%	2,177,980	9%	1,214,433	5%

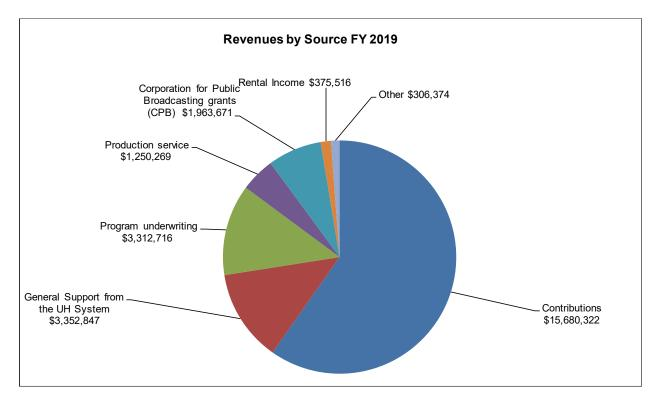
2010 2015

2010 2010

(A Division of the University of Houston System)

Management's Discussion and Analysis

Years Ended August 31, 2019 and 2018



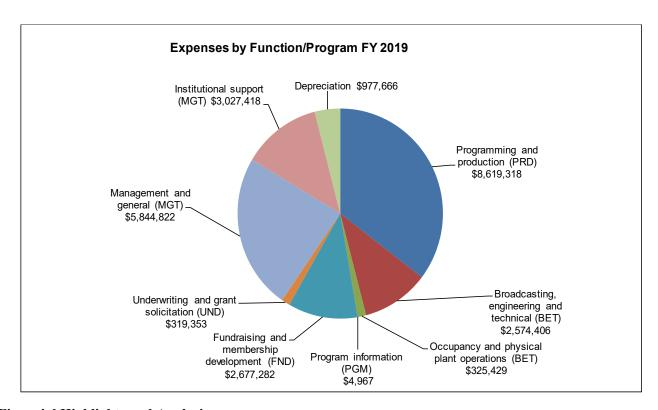
Operating expenses are the costs necessary to provide those services and to fulfill the mission of the Stations. Alternatively, operating expenses categorized using the natural classification method are disclosed in the schedules of functional expenses. The following schedule presents a summary and comparison of expense for the fiscal years ended August 31, 2019, 2018 and 2017:

Expenses by Function	FY19		FY18		FY17		2018–201 Increase (Dec		2017–20 Increase (Dec	
Operating expenses:	(A) Amount	% of Total	(B) Amount	% of Total	(C) Amount	% of Total	(A-B) Amount	% of Total	(B-C) Amount	% of Total
Programming and production (PRD) \$ Broadcasting, engineering and	8,619,318	35%	8,368,070	39%	7,649,907	34%	251,248	8%	718,163	-64%
technical (BET) Occupancy and physical plant	2,574,406	10%	2,618,130	11%	4,293,200	19%	(43,724)	-1%	(1,675,070)	150%
operations (BET)	325,429	1%	325,427	2%	325,429	1%	2	0%	(2)	0%
Program information (PGM) Fundraising and membership	4,967	0%	1,679	0%	240,142	1%	3,288	0%	(238,463)	21%
development (FND) Underwriting and grant	2,677,282	11%	3,030,798	14%	3,488,328	16%	(353,516)	-12%	(457,530)	41%
solicitation (UND)	319,353	1%	50,118	0%	146,379	1%	269,235	9%	(96,261)	9%
Management and general (MGT)	5,844,822	24%	2,613,659	12%	2,274,160	10%	3,231,163	106%	339,499	-30%
Institutional support (MGT)	3,027,418	12%	3,385,403	16%	3,151,589	14%	(357,985)	-12%	233,814	-21%
Depreciation	977,666	4%	941,452	4%	884,047	4%	36,214	1%	57,405	-5%
Total operating expenses \$_	24,370,661	100%	21,334,736	100%	22,453,181	100%	3,035,925	14%	(1,118,445)	-5%

(A Division of the University of Houston System)

Management's Discussion and Analysis

Years Ended August 31, 2019 and 2018



Financial Highlights and Analysis

Assets, Deferred Outflows of Resources, Liabilities and Deferred Inflows of Resources – Fiscal Year 2019 Compared to Fiscal Year 2018

- Current assets increased by \$549,162 due to an increase in cash and cash equivalents and film rights acquired.
- Capital assets decreased by \$955,450 primarily due to current year depreciation on capital assets.
- Other noncurrent assets decreased by \$10,738 mainly due to decrease in market values for investments restricted for endowments.
- Deferred outflows of resources increased by \$11,162,498 due to changes in the Stations' share of the future outflows related to pensions and other postemployment benefits.
- Current liabilities decreased by \$4,064,274, primarily due to decreases in amounts owed to the UH System.
- Non-current liabilities increased \$10,643,882 mainly due to changes in net pension liabilities and net other postemployment benefit liabilities.
- Deferred inflows of resources increased by \$2,212,798 due to changes in the Stations' share of the future inflows related to pensions and other postemployment benefits.

(A Division of the University of Houston System)

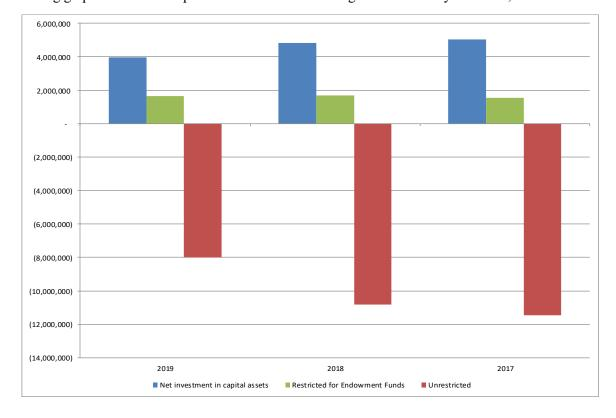
Management's Discussion and Analysis

Years Ended August 31, 2019 and 2018

Assets, Deferred Outflows of Resources, Liabilities and Deferred Inflows of Resources – Fiscal Year 2018 Compared to Fiscal Year 2017

- Current assets decreased by \$1,230,902 due to decreases in accounts receivable, pledge receivable and grant receivable.
- Capital assets decreased by \$266,991 due to fixed assets disposals related to obsolete equipment and increased current year depreciation on capital assets.
- Other noncurrent assets increased by \$124,618 mainly due to unrealized gains on investments restricted for endowments.
- Deferred outflows of resources decreased by \$167,005 due to changes in the Stations' share of the future outflows related to pensions and other postemployment benefits.
- Current liabilities decreased by \$4,145,758, primarily due to decreases in amounts owed to the UH System.
- Noncurrent liabilities increased by \$1,066,813 mainly due to changes in net pension liabilities and net other postemployment benefit liabilities.
- Deferred inflows of resources increased by \$960,119 due to changes in the Stations' share of the future inflows related to pensions and other postemployment benefits.

The following graph illustrates net position in the different categories for fiscal years 2019, 2018 and 2017:



(A Division of the University of Houston System)

Management's Discussion and Analysis

Years Ended August 31, 2019 and 2018

Operating Revenues – Fiscal Year 2019 Compared to Fiscal Year 2018

Operating revenues increased by \$2,177,980 due to increased contributions and services provided to the University.

Operating Revenues - Fiscal Year 2018 Compared to Fiscal Year 2017

Operating revenues increased by \$1,214,433 due to increased contributions and rental income.

Operating Expenses – Fiscal Year 2019 Compared to Fiscal Year 2018

The Stations' expenses increased by \$3,035,925 primarily due to increased pension and Other Postemployment Benefit (OPEB) related fringe benefit expenses.

Operating Expenses - Fiscal Year 2018 Compared to Fiscal Year 2017

The Stations' expenses decreased by \$1,118,445 in FY18 due to decreased spending in broadcasting, engineering and technical, and fundraising and membership development activities.

Capital Asset and Debt Administration

As of the end of fiscal 2019, the Stations had \$3,970,165 of capital assets, net of accumulated depreciation. These assets included buildings and building improvements, furniture and equipment, vehicles, land and indefinite lived intangible assets.

Title to these assets resides with the UH System, which allocates custody of the assets to the Stations for its operational needs. Accountability for capital assets is consistent with policies established by the State of Texas. Assets are depreciated over their recommended useful lives. The Stations capitalize assets when the acquisition cost exceeds certain threshold values. Funds for the acquisition of capital assets are provided from the Stations' operating revenues.

Budgetary Revenues

The following table summarizes the Stations' final budget, actual results and variance for revenues for the year ended August 31, 2019:

	_	Budgeted amounts final	Actual	Variance with final budget favorable (unfavorable)
Operating revenues:				
Contributions	\$	13,680,776	15,680,322	1,999,546
General support from the UH System		3,710,830	3,352,847	(357,983)
Program underwriting		3,278,399	3,312,716	34,317
Production service		1,200,000	1,250,269	50,269
CPB grants		1,209,385	1,963,671	754,286
Royalties		-	4,993	4,993
Rental income		300,000	375,516	75,516
Other	_	200,000	301,345	101,345
Total operating revenues	\$	23,579,390	26,241,679	2,662,289

(A Division of the University of Houston System)

Management's Discussion and Analysis

Years Ended August 31, 2019 and 2018

The variance for actual versus budgeted revenue was due to the following:

- Increase in contributions from realized bequests.
- Increase in CPB grants and other income from gifts and memberships.

Budgetary Expenses

The following table summarizes the Stations' final budget, actual results and variance for expenses for the year ended August 31, 2019:

	_	Budgeted amounts final	Actual	Variance with final budget favorable (unfavorable)
Operating expenses:				
Programming and production (PRD)	\$	8,637,365	8,619,318	18,047
Broadcasting, engineering and technical (BET)		2,632,061	2,574,406	57,655
Occupancy and physical plant operations (BET)		325,429	325,429	=
Program information (PGM)		5,679	4,967	712
Fundraising and membership development (FND)		3,030,798	2,677,282	353,516
Underwriting and grant solicitation (UND)		254,607	319,353	(64,746)
Management and general (MGT)		3,936,565	5,844,822	(1,908,257)
Institutional support (MGT)		3,385,401	3,027,418	357,983
Depreciation	_	941,452	977,666	(36,214)
Total operating expenses	\$ _	23,149,357	24,370,661	(1,221,304)

The variance for actual versus budgeted expense was due to the following:

• Increase in fringe benefit costs in the management & general category of expenses.

Requests for Information

Questions regarding the information provided in this Annual Financial Report or requests for additional financial information should be addressed to the Director of Finance, Houston Public Media at: KUHF-FM & KUHT-TV, 4343 Elgin, Houston, Texas 77204-0008.

BASIC FINANCIAL STATEMENTS

Internal Audit 05/21/20 14 of 79

(A Division of the University of Houston System)

Statements of Net Position

August 31, 2019 and 2018

		20	19	2018		
	_	Primary institution	Component unit (HPMF)	Primary institution	Component unit (HPMF)	
A				(restated)		
Assets Current assets:						
	\$	515 120	1.056.012		667 001	
Cash and cash equivalents	Þ	515,129	1,056,012	42	667,901	
Accounts receivable, net		3	811,457	42	900,284	
Restricted cash and equivalents		02.167	226,793	- 50.005	235,193	
Film rights, net		92,167	-	58,095	-	
Prepaid expenses	_	-			996	
Total current assets	_	607,299	2,094,262	58,137	1,804,374	
Noncurrent assets:						
Capital assets, net		3,970,165	14,100	4,925,615	14,100	
Investments restricted for innovation and						
sustainability grants		-	-	-	2,020,268	
Investments restricted for endowment	_	1,659,073	1,678,894	1,669,811	1,663,556	
Total noncurrent assets		5,629,238	1,692,994	6,595,426	3,697,924	
Total assets	_	6,236,537	3,787,256	6,653,563	5,502,298	
Deferred Outflows of Resources						
Pension-related		5,003,842	-	581,094	-	
Other postemployment benefits	_	6,761,092		21,342		
Total deferred outflows of resources	_	11,764,934	0	602,436	0	
Total assets and deferred outflows of resources	\$	18,001,471	3,787,256	7,255,999	5,502,298	

(A Division of the University of Houston System)

Statements of Net Position (Continued)

August 31, 2019 and 2018

		20	19	2018		
		Primary institution	Component unit (HPMF)	Primary institution	Component unit (HPMF)	
				(restated)		
Liabilities Current liabilities:						
Due to the UH System	\$			4,250,365		
Accounts payable	Ф	17,670	90,498	28,423	325,739	
Accounts payable Accrued payroll		513,151	90,496	472,722	323,739	
Employees' compensable leave		416,987	_	394,910	_	
Unearned revenue		410,967	199,403	594,910	134,238	
Net other postemployment benefits liability		200,376	177,405	_	134,236	
Note payable (HPM Chiller)		16,141	_	82,179	_	
Total current liabilities		1,164,325	289,901	5,228,599	459,977	
Noncurrent liabilities:						
Net pension liability		8,051,020	_	2,887,317	_	
Net other postemployment benefits liability		7,541,146	_	2,046,620	-	
Note payable (HPM Chiller)		-		14,347		
Total noncurrent liabilities		15,592,166	0	4,948,284	0	
Total liabilities		16,756,491	289,901	10,176,883	459,977	
Deferred Inflows of Resources						
Pension-related		715,205	-	950,811	-	
Other postemployment benefits	_	2,900,922		452,518		
Total liabilities and deferred inflows of resources	\$	20,372,618	289,901	11,580,212	459,977	
Net Position						
Net investment in capital assets		3,954,024	14,100	4,829,089	14,100	
Restricted:						
Expendable for production and outreach programs		-	226,793	=	235,193	
Nonexpendable		1,547,744	1,552,524	1,547,744	1,552,524	
Expendable		111,329	304,658	122,067	2,131,300	
Unrestricted (deficit)	_	(7,984,244)	1,399,280	(10,823,113)	1,109,204	
Total net position (deficit)	\$_	(2,371,147)	3,497,355	(4,324,213)	5,042,321	

(A Division of the University of Houston System)

Statements of Revenues, Expenses and Changes in Net Position

Years Ended August 31, 2019 and 2018

		20	19	2018		
	_	Primary institution	Component unit (HPMF)	Primary institution	Component unit (HPMF)	
				(restated)		
Operating revenues:	Ф	15 (00 222	11.061.254	12.071.702	12 120 502	
Contributions	\$	15,680,322	11,061,254	12,861,682	12,130,503	
General support from the UH System		3,352,847	1 664 202	3,710,830	4 272 412	
Program underwriting Production service		3,312,716	4,664,283	3,278,399	4,373,412	
		1,250,269 1,963,671	4,899	640,543	6,213	
Corporation for Public Broadcasting (CPB) grants Royalties		4,993	-	2,157,791	-	
Rental income		375,516	-	760,038	-	
Special events		7,013	-	9,014	-	
Other		294,332	178,290	645,402	120,331	
Total operating revenues	-	26,241,679	15,908,726	24,063,699	16,630,459	
Operating expenses:	_	20,211,075	10,500,720	21,003,033	10,020,133	
Grants to primary institution		_	12,583,748	_	11,655,553	
Programming and production (PRD)		8,619,318	137,225	8,368,070	90,916	
Broadcasting, engineering and technical (BET)		2,574,406	44,400	2,618,130	55,662	
Occupancy and physical plant operations (BET)		325,429	-	325,427	-	
Program information (PGM)		4,967	6,953	1,679	_	
Fundraising and membership development (FND)		2,677,282	1,381,599	3,030,798	1,517,596	
Underwriting and grant solicitation (UND)		319,353	1,114,834	50,118	1,309,867	
Management and general (MGT)		5,844,822	180,003	2,613,659	156,509	
Institutional support (MGT)		3,027,418	-	3,385,403	-	
Innovation and sustainability		-	2,020,268	-	_	
Depreciation	_	977,666		941,452		
Total operating expenses	_	24,370,661	17,469,030	21,334,736	14,786,103	
Operating income (loss)		1,871,018	(1,560,304)	2,728,963	1,844,356	
Nonoperating income (loss):						
Endowment contributions (distributions)		(57,499)	-	1,205	390,316	
Gain from endowment		46,761	15,338	123,013	83,400	
Other nonoperating income	_	92,786		113,970		
Total nonoperating income (loss)	_	82,048	15,338	238,188	473,716	
Change in net position	_	1,953,066	(1,544,966)	2,967,151	2,318,072	
Net position (deficit), beginning of year,	_	_				
as previously reported		(4,324,213)	5,042,321	(8,690,910)	2,724,249	
Adjustment applicable to prior years (Note 3)				1,399,546		
Net position (deficit), beginning of year, as restated	_	(4,324,213)	5,042,321	(7,291,364)	2,724,249	
Net position (deficit), end of year	\$	(2,371,147)	3,497,355	(4,324,213)	5,042,321	

(A Division of the University of Houston System)

Statements of Cash Flows

Years Ended August 31, 2019 and 2018

		2019	2018
		Primary institution	Primary institution
		_	(restated)
Cash flows from operating activities:			
Proceeds from contributions	\$	15,680,322	12,981,682
Proceeds from CPB grant		1,963,671	2,157,791
Proceeds from other grants		-	784,115
Proceeds from program underwriting		3,312,755	3,544,804
Proceeds from other revenues		1,932,123	2,054,997
Payments to suppliers for goods and services		(1,623,506)	(1,268,560)
Payments to employees		(8,824,221)	(8,668,979)
Payments for broadcasting fees		(4,093,506)	(4,228,160)
Payments for other expenses	_	(3,483,380)	(2,616,385)
Net cash provided by operating activities	_	4,864,258	4,741,305
Cash flows from noncapital financing activities:			
Repayments to the UH System		(4,250,365)	(3,937,224)
Gift for endowment purposes		-	58,509
Other nonoperating income	_	92,786	113,970
Net cash used in noncapital financing activities	_	(4,157,579)	(3,764,745)
Cash flows from capital and related financing activities:			
Payments for additions to capital assets		(22,216)	(784,774)
Payments for additions of film rights		(88,949)	(54,726)
Payments on note payable (HPM Chiller)	_	(80,385)	(78,551)
Net cash used in capital and related financing activities	_	(191,550)	(918,051)
Cash flows from investing activities:			
Purchases of investments	_		(58,509)
Net cash used in investing activities	_	0	(58,509)
Change in cash and cash equivalents		515,129	-
Cash and cash equivalents, beginning of year	_		
Cash and cash equivalents, end of year	\$_	515,129	0

(A Division of the University of Houston System)

Statements of Cash Flows (Continued)

Years Ended August 31, 2019 and 2018

		2019	2018
		Primary institution	Primary institution
	_		(restated)
Reconciliation of operating income to net cash provided by operating activities:			
Operating income	\$_	1,871,018	2,728,963
Adjustments to reconcile operating income to net cash provided by operating activities:			
Depreciation expense		977,666	941,452
Amortization of film rights		54,877	38,544
Loss on disposal of capital assets		-	110,313
Decrease in accounts receivable		39	342,969
Decrease in pledge receivable		-	120,000
Decrease in grant receivable		-	784,115
Increase (decrease) in accounts payable		(10,753)	25,737
Increase (decrease) in accrued payroll		40,429	(138,683)
Decrease in unearned revenue		-	(76,564)
Increase (decrease) in employees' compensable leave		22,077	(19,024)
(Increase) decrease in deferred outflows of resources – pensions		(4,422,748)	188,347
Increase in deferred outflows of resources – other postemployment			
benefits		(6,739,750)	(21,342)
Increase (decrease) in deferred inflows of resources – pensions		(235,606)	507,601
Increase in deferred inflows of resources – other postemployment			
benefits		2,448,404	452,518
Increase (decrease) in net pension liability		5,163,703	(901,256)
Increase (decrease) in net other postemployment benefits liability	_	5,694,902	(342,385)
Total adjustments	_	2,993,240	2,012,342
Net cash provided by operating activities	\$_	4,864,258	4,741,305

(A Division of the University of Houston System)

Notes to Basic Financial Statements August 31, 2019 and 2018

(1) Entity

Houston Public Media ("the Stations" or "Primary Institution") of the University of Houston (UH) System (the UH System), which consists of a noncommercial, listener-supported radio station (KUHF) and a viewer-supported television station (KUHT), serves as Houston's National Public Radio (NPR) affiliate and classical music source and Houston's Public Broadcasting Services (PBS) affiliate. KUHF signed on the air in 1950 as a public radio station. KUHT signed on the air on May 25, 1953, as the nation's first noncommercial educational television station. KUHF provides news and cultural programming at both local and national levels. KUHT provides the building blocks for the Stations' schedule with locally produced and acquired programs selected primarily for their appeal to a national audience; programs chosen on the basis of quality and audience interests are presented uninterrupted by commercial announcements. The Stations, licensed to the Board of Regents of the UH System, are located at the UH System's Central campus and are a division of the UH System. As a division of the UH System, the Stations are exempt from federal income taxes other than taxes on unrelated business income, if any. The Stations operate 24 hours a day. The Stations are located in the sixth largest metropolitan area of the United States. These financial statements present financial information that is attributable to the Stations and do not purport to, and do not, present fairly the financial position of the UH System.

The Stations are dedicated to education and outreach through a wide variety of activities, such as community advancement, and expanding and strengthening partnerships and collaborations with key arts organizations in Houston. In pursuing all the dissimilar goals, the Stations have consistently used cutting edge technology to extend the value of its services.

KUHT is a full-service television station licensed to UH. The studio facilities are on the UH campus in the LeRoy and Lucile Melcher Center for Public Broadcasting. The transmitter facilities are located in Missouri City, Texas. The digital video services offered today include one high-definition program service and two standard-definition services. KUHT was the first Houston television station to offer closed captioning for hearing impaired viewers and descriptive video for visually impaired persons. It was the first in Houston to offer stereo broadcasts and the first to make use of the Second Audio Program capabilities to provide additional services to the Greater Houston area, including access to the Houston Taping for the Blind radio service. The broadcast signal reaches 33 counties in southeast Texas and is carried on numerous cable television systems, as well as both the Dish Network and DirecTV satellite services.

KUHF's new media technologies are rapidly developing with the changing landscape of on-demand media around the world. Services include all news and all music internet streams; podcasts; on-demand shows; user interactive event calendars; RSS feeds; and iPhone, Android and iPad applications.

Houston Public Media Foundation (HPMF), formerly known as the Association for Community Broadcasting (ACB) and as the Association for Community Television (ACT), was organized in 1969, as a Texas nonprofit corporation, primarily for the purpose of providing financial and other support to KUHT, Channel 8, in Houston, Texas. On January 25, 2005, the Board of Regents of the UH System and ACT agreed that the same services provided to KUHT would also be provided to KUHF and thus adopted the ACB name. On January 30, 2014, ACB changed its name to HPMF to be more aligned with the station's new branding under the newly formed Houston Public Media division of UH.

(A Division of the University of Houston System)

Notes to Basic Financial Statements

August 31, 2019 and 2018

The UH System and HPMF, as part of an ongoing agreement, have stipulated that all grants for the Stations' programming and other activities will be deposited with the UH System's Office of Sponsored Programs or, at the discretion of the general manager of the Stations, deposited in accounts maintained by HPMF and immediately and exclusively available to the Stations.

HPMF is directed by a Board of Directors, who are elected by other HPMF Directors, and is managed on a daily basis by a combination of Board Officers and the Stations' employees. There are no separately issued financial statements of HPMF.

HPMF is a legally separate and tax-exempt entity meeting all of the following criteria to be discretely presented as a component unit. These criteria are as follows:

- The economic resources received or held by the separate organization are entirely or almost entirely for the direct benefit of the primary government, its component units or its constituents.
- The primary government, or its component units, is entitled to, or has the ability to otherwise access, a majority of the economic resources received or held by the separate organization.
- The economic resources received or held by an individual organization that the specific primary government, or its component units, is entitled to, or has the ability to otherwise access, are significant to that primary government.

The financial statements of the Primary Institution and its component unit, HPMF, are presented using the same categories in order to provide consistency. HPMF is not a governmental entity, and as such, current year data has been made to conform to reporting under Governmental Accounting Standards Board (GASB) standards.

(2) Summary of Significant Accounting Policies

a. Basis of Accounting

The financial accounting records of the Stations and HPMF are maintained by the UH System's Office of the Associate Vice Chancellor for Finance in accordance with accounting principles generally accepted in the United States of America for colleges and universities.

The financial statements for both the Stations and HPMF are presented using the economic resources measurement focus and the accrual basis of accounting whereby revenues are recorded when earned and all expenses are recorded when they have been incurred.

b. Reporting Guidelines

The Stations are reported as a single-purpose business-type activity entity. In addition, the Stations' financial statements have been prepared in accordance with the CPB's *Application Principles of Accounting and Financial Reporting to Public Telecommunications Entities*.

(A Division of the University of Houston System)

Notes to Basic Financial Statements

August 31, 2019 and 2018

c. Deferred Outflows/Inflows of Resources

Transactions not meeting the definition of an asset or liability that result in the consumption or acquisition of net position in one period that are applicable to future periods are reported as deferred outflows of resources and deferred inflows of resources.

d. Net Position

Net investment in capital assets – represents the Stations' or HPMF's original acquisition value of capital assets, net of accumulated depreciation and outstanding debt obligations related to those capital assets. To the extent debt has been incurred but not yet expended for capital assets, such amounts are not included as a component of net investment in capital assets.

Nonexpendable restricted net position – represents endowment principal which cannot be used for operational purposes and which is restricted in perpetuity.

Expendable restricted net position – represents income received from an endowment, which are available for purposes restricted by the donors and can include gifts restricted by the donor for a specific purpose.

Unrestricted net position – represents resources that are available for the support of the Stations' or HPMF's operations.

When the Stations or HPMF incur an expense for which both restricted and unrestricted resources may be used, it is the policy of management to use restricted resources first then unrestricted resources.

e. Revenues

Operating revenues include sources that are primarily used to provide services to the Stations' audience or to further HPMF's exempt purpose. Substantially, all revenues are considered operating with the exception of net change in fair value of endowments, insurance recoveries and other investment income.

Unrestricted contributions and gifts do not have binding agreements and are recorded as revenues when received. Unrestricted grants are recorded as revenues at the time the grant awards are received and when eligibility requirements have been met. Restricted support and revenues are recognized upon incurring the appropriate expenses or meeting the eligibility requirements.

f. Accounts Receivable

Accounts receivable are stated at the amount billed to customers or grantors. Accounts receivable are ordinarily due 30 days after the issuance of an invoice. An allowance for delinquent receivables is provided, which is based upon a review of outstanding receivables, historical collections and existing economic conditions.

g. Cash and Cash Equivalents

Cash and cash equivalents are considered to be claims on cash, cash on hand and demand deposits with original maturities of three months or less from the date of acquisition.

(A Division of the University of Houston System)

Notes to Basic Financial Statements

August 31, 2019 and 2018

Cash and cash equivalents for the Stations represent the Stations' prorated share of commingled cash and cash equivalents held and invested by the UH System acting as the Stations' fiscal agent to optimize the rate of return. All of the funds included in cash and cash equivalents are insured or registered or are securities held by the UH System or its agent in the UH System's name.

Immediately upon formal written notification of an approved appropriation or grant, the UH System permits the Stations to draw cash against the full appropriation or grant (in compliance with the terms of the appropriation or grant) regardless of whether the UH System has received the related funds.

For current unrestricted and restricted accounts, the UH System allocated a percentage of the interest income earned to the Stations at a fixed rate based on its monthly average cash balance.

h. Capital Assets

Capital assets represent buildings and equipment acquired primarily for the operation of the Stations. Title of the buildings and equipment rests with the State of Texas (the State) in the name of the UH System and, therefore, such assets can be transferred to or from the Stations at the discretion of the UH System. The threshold for capitalization of assets is \$5,000 and over. Capital assets are stated at cost at the date of acquisition or estimated acquisition value at the date of donation. Expenditures for repairs and maintenance are charged to current operating expenses as incurred.

Depreciation is recorded on a straight-line basis over the estimated useful lives of the assets as follows:

Buildings and building improvements	22-30 years
Furniture and equipment	5-10 years
Intangible and other assets	5 years
Land	Not depreciable
Indefinite-lived intangible assets	Not depreciable

Useful lives are established by a uniform classification system maintained by the State and are measured from the date of acquisition.

i. Film Rights

Film rights purchased are amortized over the respective contract periods on a straight-line basis or over the period of expected usage. Estimated useful lives of such rights range from one to five years.

i. In-kind Contributions

In-kind contributions included in revenues and expenses in the accompanying statements of revenues, expenses and changes in net position consist of general support from the UH System, which is further described in Note 11.

The fair value of merchandise contributed by third parties in connection with the Stations' fundraising activities is not included in the accompanying financial statements. Donated in-kind contributions of services and other intangibles, as well as promotional merchandise and donated personal services, are also not included in the accompanying financial statements.

(A Division of the University of Houston System)

Notes to Basic Financial Statements

August 31, 2019 and 2018

k. Unearned Revenues

Grant and program underwriting revenues received relating to the period after fiscal year-end are reported as unearned revenues.

l. Advertising

Advertising costs are charged to operations when incurred.

m. Use of Estimates

The preparation of financial statements in conformity with accounting principles generally accepted in the United States of America requires management to make estimates and assumptions that affect certain reported amounts and disclosures. Accordingly, actual results could differ from those estimates.

n. Employees' Compensable Leave

The Stations' employees are classified as State employees and as such are entitled to be paid for all unused vacation time accrued in the event of the employee's resignation, dismissal or separation from State employment provided the employee has had continuous employment with the State for six months. An expense and liability are recorded as the benefits accrue to employees.

Full-time State employees earn annual leave from 8 to 21 hours per month depending on the respective employees' years of State employment. The State's policy is that an employee may carry accrued leave forward from one fiscal year to another fiscal year with a maximum number of hours up to 532 for those employees with 35 or more years of State service. Accrued leave in excess of the normal maximum is converted to sick leave at the conclusion of the fiscal year. Employees with at least six months of State service who terminate their employment are entitled to payment for all accumulated annual leave up to the maximum allowed.

o. Pensions

For purposes of measuring the net pension liability, deferred outflows of resources and deferred inflows of resources related to pensions, and pension expense, information about the fiduciary net position of the Teacher Retirement System of Texas (TRS) plan and additions to/deductions from TRS's fiduciary net position have been determined on the same basis as they are reported by TRS. For this purpose, benefit payments (including refunds of employee contributions) are recognized when due and payable in accordance with the benefit terms. Investments are reported at fair value.

p. Other Postemployment Benefits

The Stations participants in the Texas Public School Retired Employees Group Insurance Program (TRS-Care), which is a multiple-employer, cost-sharing defined OPEB plan and is administered through a trust by the Teacher Retirement System of Texas (TRS) Board of Trustees. For purposes of measuring the total OPEB liability and OPEB expense, information about the fiduciary net position of the OPEB plan and additions to/deductions from the OPEB plan's

(A Division of the University of Houston System)

Notes to Basic Financial Statements

August 31, 2019 and 2018

fiduciary net position have been determined on the same basis as they are reported by the OPEB Plan. For this purpose, benefit payments are recognized when due and payable in accordance with the benefit terms. Investments are reported at fair value.

q. Reclassification

Certain reclassifications have been made to the 2018 financial statements to conform to the 2019 financial statement presentation. These reclassifications had no effect on the change in net position.

(3) Restatement of Prior Year Financial Statements

Certain restatements have been made to the 2018 financial statements for the correction of the GASB Statement Number 75, *Accounting and Financial Reporting for Postemployment Benefits Other Than Pensions* (Statement No. 75) adoption in the amount of \$624,711 and for the recognition of additional contributions in the amount of \$2,586,264.

The items listed below reflect corrections made to items that were incorrect in the financial statements previously issued March 14, 2019:

	As Previously		
	As Restated	Reported	Effect of
Primary Institution			
Statement of Revenues, Expenses and Changes in Net Position			
Contributions	\$ 12,861,682	11,674,964	1,186,718
Total operating revenues	24,177,669	22,990,951	1,186,718
Management and general (MGT) expenses	2,613,659	1,988,948	624,711
Total operating expenses	21,334,736	20,710,025	624,711
Operating income	2,842,933	2,280,926	562,007
Change in net position	2,967,151	2,405,144	562,007
Adjustment applicable for prior years (Note 3)	1,399,546	-	1,399,546
Net position (deficit), end of year	(4,324,213)	(6,285,766)	1,961,553
Statement of Net Position			
Other postemployment benefits	21,342	646,053	(624,711)
Total deferred outflow of resources	602,436	1,227,147	(624,711)
Total assets and deferred outflows of resources	7,255,999	7,880,710	(624,711)
Due to the UH System	4,250,365	6,836,629	(2,586,264)
Total current liabilities	5,228,599	7,814,863	(2,586,264)
Total liabilities	10,176,883	12,763,147	(2,586,264)
Total liabilities and deferred inflows of resources	11,580,212	14,166,476	(2,586,264)
Unrestricted (deficit)	(10,823,113)	(12,784,666)	1,961,553
Total net position (deficit)	(4,324,213)	(6,285,766)	1,961,553
Statement of Cash Flows			
Proceeds from contributions	12,981,682	11,794,964	1,186,718
Net cash provided by operating activities	4,855,275	3,668,557	1,186,718
Repayments to the UH System	(3,937,224)	(2,750,506)	(1,186,718)
Net cash used in noncapital and related financing activities	(3,878,715)	(2,691,997)	(1,186,718)
Operating income	2,842,933	2,280,926	562,007
Increase in deferred outflows of resources - OPEB	(21,342)	(646,053)	624,711
Total adjustments	2,012,342	1,387,631	624,711

(A Division of the University of Houston System)

Notes to Basic Financial Statements

August 31, 2019 and 2018

(4) Endowment Funds

a. Primary Institution

Gifts to the UH System are placed in the UH System's endowment fund, which is a pooled investment of individual endowments benefiting the entire UH System.

The Endowment Fund allocated income (net of management fees) to the individual endowments based on an income allocation policy that establishes the income payment rate as a percentage on the average of the outstanding endowment's fair value in the previous twelve fiscal quarters. That percentage was 4% in fiscal years 2019 and 2018. If an endowment was in existence less than twelve quarters, the average was based on the number of quarters in existence.

The deposits and investments of the Stations and HPMF are exposed to certain inherent risks, such as credit risk, concentration of credit risk, interest rate risk and foreign currency risk. The deposits and investments with the Endowment Fund are exposed to risks that have the potential to result in losses.

Those risks and their definitions are:

- Credit risk the risk an insurer or counterparty to an investment will not fulfill its obligation.
- Custodial risk the risk that in the case of default by the counterparty a government will be
 unable to recover its deposit/investment or collateralizing securities in the possession of an
 outside party.
- Concentration risk the risk of loss attributable to the size of a government's investment in a single issuer.
- Interest rate risk the risk that changes in interest rates will adversely affect the fair value of investments.
- Foreign currency risk the risk that changes in exchange rates will adversely affect the fair value of a deposit or investment.

During fiscal years 2019 and 2018, the Endowment Management Committee of the UH System Board of Regents continued to review existing objectives, risks, asset allocation and manager structure within the endowment portfolio. The Endowment Fund Statement of Investment Objectives and Policies, among other things, establishes financial objectives for the endowment and an asset allocation with targets and ranges and categorizes each asset class as either a risk reducer or a driver of return. Further information regarding the investment balances and risks with the Endowment Fund, which does not have a credit rating, may be obtained from the UH System Office of the Treasurer.

The following summarizes the Stations' activity for the years ended August 31, 2019 and 2018.

(A Division of the University of Houston System)

Notes to Basic Financial Statements

August 31, 2019 and 2018

Balance, September 1, 2017	\$ 1,545,593
FY18 net contributions FY18 unrealized gain	1,205 123,013
Balance, August 31, 2018	1,669,811
FY19 net distributions FY19 unrealized gain	(57,499) 46,761
Balance, August 31, 2019	\$ 1,659,073

The assets of the Stations' endowments totaled \$1,659,073 and \$1,669,811 at August 31, 2019 and 2018, respectively. Unrealized gains and losses for each year are recorded in the accompanying statements of revenues, expenses and changes in net position.

b. Component Unit (HPMF)

The gifts received by HPMF to create endowed accounts are invested in the HPMF Endowment Fund Investment Pool (the Investment Pool), which is operated and overseen by the HPMF Endowment Fund (the Endowment) and Gift Committee. The Investment Pool combines the assets of all endowment fund accounts and is allocated to external investment managers. The objectives of the Investment Pool are to protect the real value of the Endowment, while maximizing the amount distributed annually for endowed spending as further described in the HPMF Endowment Fund Investment Policy. Thus, in any given year, any excess over the amount distributed from the Endowment will be reinvested to protect the capital against erosion by inflation.

The Endowment's spending policy is consistent with its investment objective of achieving long-term real growth in its assets. In order to achieve such long-term real growth, the Endowment should have as a goal that its total distributions and expenses not exceed the Endowment's total inflation-adjusted return on investments. Consistent with the Endowment's long-term investment objectives, the Board of Directors established the spending policy, which generally permits total distributions and expenses (including but not limited to investment management fees) not in excess of an amount equal to 4% of the average net asset value of the Endowment over the prior three years (or the life of the Endowment if shorter than three years). The Board of Directors may authorize distributions in excess of the 4% when the Stations have the need to fund one-time capital expenditures.

The Endowment has a related operating account to which annual income distributed from the endowment funds is deposited and to which expenditures, in accordance with the donor's wishes, may be charged. In the event that there is a balance in the Endowment operating account at fiscal year-end, it will automatically be transferred back to the endowment funds on a prorated basis (according to the income distributed). This procedure is called "Endowment Capitalization." It is in the Endowment's best interests that surplus funds are capitalized, since they will yield new units and thus generate additional income in future years.

(A Division of the University of Houston System)

Notes to Basic Financial Statements

August 31, 2019 and 2018

The Investment Pool is invested with an external investment manager in commingled funds who invests, for example, in marketable securities, fixed income, alternative investments, real estate and cash equivalents. The Investment Pool reported a fair value of \$1,678,894 and \$1,663,556 as of August 31, 2019 and 2018, respectively, which has been estimated by fund managers in the absence of readily available market values and is not publicly traded. These investments are domestic and international in nature and risks associated with these investments include liquidity risk, market risk, event risk, foreign exchange risk, interest rate risk and investment manager risk.

The University of Houston Foundation (U of H Foundation) holds the Investment Pool and does not have a credit rating. Further information regarding the investment balances and risks with the U of H Foundation may be obtained from HPMF business offices by calling 713.748.8888.

The following summarizes HPMF's activity for the years ended August 31, 2019 and 2018:

Balance, September 1, 2017	\$	1,189,840
FY18 net contributions FY18 realized/unrealized gain	_	390,316 83,400
Balance, August 31, 2018		1,663,556
FY19 realized/unrealized gain	_	15,338
Balance, August 31, 2019	\$_	1,678,894

(5) Accounts Receivable

Accounts receivable as of August 31, 2019, comprised the following:

	Primary stitution	Component unit (HPMF)
Accounts receivable Allowance for doubtful accounts	\$ 3	811,457
Total	\$ 3	811,457

Accounts receivable as of August 31, 2018, comprised the following:

	_	Primary institution	Component unit (HPMF)
Accounts receivable Allowance for doubtful accounts	\$	42	900,284
Total	\$	42	900,284

Accounts receivable for the Stations and HPMF consist primarily of production grants and underwriting support.

(A Division of the University of Houston System)

Notes to Basic Financial Statements

August 31, 2019 and 2018

(6) Capital Assets

Capital asset activities for the year ended August 31, 2019, were as follows for the Stations:

		2018	Additions	Dispositions	2019
Capital assets: Buildings and building					
improvements	\$	12,706,461	-	-	12,706,461
Furniture and equipment		8,861,401	22,216	319,167	8,564,450
Vehicles		53,295	-	53,295	-
Intangible and other assets		75,000			75,000
Total capital assets		21,696,157	22,216	372,462	21,345,911
Less accumulated depreciation	_	16,770,542	977,666	372,462	17,375,746
Net capital assets	\$_	4,925,615	(955,450)	0	3,970,165

Capital asset activities for the year ended August 31, 2019, were as follows for HPMF:

	 2018	Additions	Dispositions	2019
Capital assets:	_	_	_	
Land	\$ 14,100	-	-	14,100
Program costs	652,089	-	-	652,089
Furniture and equipment	424,249	-	-	424,249
Other assets	4,050	-	-	4,050
Accounting software – FM	55,105	-	-	55,105
Accounting software – TV	 55,105			55,105
Total capital assets	1,204,698	0	0	1,204,698
Less accumulated depreciation	1,190,598	<u> </u>		1,190,598
Net capital assets	\$ 14,100	0	0	14,100

Capital asset activities for the year ended August 31, 2018, were as follows for the Stations:

	 2017	Additions	Dispositions	2018
Capital assets:				
Buildings and building				
improvements	\$ 12,706,461	=	=	12,706,461
Furniture and equipment	8,581,944	784,774	505,317	8,861,401
Vehicles	53,295	-	-	53,295
Intangible and other assets	 75,000	<u> </u>		75,000
Total capital assets	21,416,700	784,774	505,317	21,696,157
Less accumulated depreciation	 16,224,094	941,452	395,004	16,770,542
Net capital assets	\$ 5,192,606	(156,678)	110,313	4,925,615

(A Division of the University of Houston System)

Notes to Basic Financial Statements

August 31, 2019 and 2018

Capital asset activities for the year ended August 31, 2018, were as follows for HPMF:

	 2017	Additions	Dispositions	2018
Capital assets:		_		
Land	\$ 14,100	-	-	14,100
Program costs	652,089	-	-	652,089
Furniture and equipment	424,249	-	-	424,249
Other assets	4,050	-	-	4,050
Accounting software – FM	55,105	-	-	55,105
Accounting software – TV	 55,105	-		55,105
Total capital assets	1,204,698	0	0	1,204,698
Less accumulated depreciation	 1,190,598			1,190,598
Net capital assets	\$ 14,100	0	0	14,100

(7) Investments Restricted for Endowment and Programs

The Stations' investments restricted for endowment are placed in the UH System's endowment fund (the Endowment Fund), which is a pooled investment of individual endowments. HPMF has investments restricted for endowment and investments restricted for programs in an external investment pool held with the U of H Foundation. None of the external investment pools are publicly registered and the investments may only be redeemed by action of the Board of Directors. The Endowment Fund attempts to preserve the real (inflation adjusted) purchasing power of endowment assets, when measured over rolling periods of at least five years, and to outperform the capital markets in which the endowment assets are invested, measured over rolling periods of three to five years. The U of H Foundation relies on a total return strategy in which investment returns are achieved through both capital appreciation and current yield. The U of H Foundation targets a diversified asset allocation that places a greater emphasis on equity-based investments to achieve its long-term return objectives within prudent risk constraints.

The Stations' and HPMF's investments are carried at fair value. Fair value is the price that would be received to sell an asset or paid to transfer a liability in an orderly transaction between market participants at the measurement date.

In accordance with GASB No. 72, Fair Value Measurement and Application, for investments in pooled funds, the fair value is determined as the number of units or shares held in the fund multiplied by the price per unit or shares as publicly quoted. Investments restricted for endowment in which a public market does not exist are based on the Stations' and HPMF's ownership interest in the net asset value (NAV) of each fund as reported by the fund managers. Investments are reported at NAV and are not categorized according to fair value.

The Stations had the following recurring fair value measurements as of August 31, 2019 and 2018:

• Pooled investments of \$1,659,073 and \$1,669,811, respectively, are valued at fair value per share of the pool's underlying portfolio.

(A Division of the University of Houston System)

Notes to Basic Financial Statements

August 31, 2019 and 2018

HPMF had the following recurring fair value measurements as of August 31, 2019 and 2018:

• Pooled investments of \$1,678,894 and \$3,683,824, respectively, are valued at fair value per share of the pool's underlying portfolio.

(8) Film Rights

KUHT pays for the right to use certain films in its broadcasting activities. The costs of those rights are amortized over the purchased periods. Changes in the costs of film rights for the years ended August 31, 2019 and 2018, were as follows:

Balance, September 1, 2017	\$ 41,913
FY18 additions	54,726
FY18 amortization	 (38,544)
Balance, August 31, 2018	58,095
FY19 additions	88,949
FY19 amortization	 (54,877)
Balance, August 31, 2019	\$ 92,167

(9) Due to the UH System

Since the Stations maintain all cash balances with the UH System's treasury department, the UH System permits the Stations to overdraw their claims on cash account from time to time. The amount disclosed in the "Due to the UH System" account represents the amount by which the Stations have overdrawn their claim on cash account with the UH System as of August 31, 2018.

(10) Unrestricted Net Deficit

In prior years, the Stations experienced a net excess of expenses over revenues, resulting in an increasing net deficit of unrestricted net position. The net deficit of unrestricted net position at August 31, 2019 and 2018 (restated), was \$7,984,244 and \$10,823,113, respectively. The deficit resulted mainly due to operating expenses exceeding operating revenues over several years.

(11) General Support from the UH System

General support from the UH System includes building and related occupancy costs donated by the UH System and is recorded in operating revenues and expenses. The occupancy costs are determined based on the net book value of the building and tower, as well as the square footage of the building and tower utilized by the Stations. Occupancy cost was \$325,429 and \$325,427 in the fiscal years 2019 and 2018, respectively. The UH System also provides indirect administrative support and maintenance support to the Stations, which are recorded in operating revenues and expenses based on the UH System's allocation methods. Indirect administrative support amounted to \$3,027,418 and \$3,385,403 in fiscal years 2019 and 2018, respectively.

(A Division of the University of Houston System)

Notes to Basic Financial Statements

August 31, 2019 and 2018

(12) Corporation for Public Broadcasting Grants

CPB is a private, nonprofit grant-making organization responsible for funding more than 1,000 television and radio stations. CPB distributes annual Community Service Grants (CSG) to qualifying public broadcasting entities. CSGs are used to augment the financial resources of public broadcasting entities and thereby to enhance the quality of programming and expand the scope of public broadcasting services. Each CSG may be expended over one or two federal fiscal years as described in the *Communications Act*, 47 United States Code Annotated, Section 396(k)(7). In any event, each grant must be expended within two years of the initial grant authorization.

According to the *Communications Act*, CSG funds may be used at the discretion of recipients for purposes relating primarily to production and acquisition of programming. Also, the grants may be used to sustain activities begun with CSGs awarded in prior years.

Certain general provisions must be satisfied in connection with application for and use of the grants to maintain eligibility and meet compliance requirements. These general provisions pertain to the use of grant funds recordkeeping, audits, financial reporting, mailing lists and licensee status with the Federal Communications Commission.

(13) Pension Plans, Optional Retirement Program and Other Postemployment Benefits Plan

The State has joint contributory retirement plans for substantially all of its employees. The Stations participate in the plans administered by the Teacher Retirement System of Texas (the Retirement System). Future pension costs are the liabilities of the Retirement System. The Retirement System does not account for each State agency separately. Annual financial reports prepared by the Retirement System include audited financial statements and actuarial assumptions and conclusions.

The State has also established an Optional Retirement Program (ORP) for institutions of higher education. Participation in the ORP is available to certain eligible employees and is in lieu of participation in the Teacher Retirement System (TRS).

The State has three retirement systems in its financial reporting entity – Employees Retirement System (ERS), TRS and Texas Emergency Services Retirement System (TESRS). These three retirement systems administer the following six defined benefit pension plans:

- ERS the Employees Retirement System of Texas Plan (ERS), the Law Enforcement and Custodial Officer Supplemental Retirement Plan (LECOS), the Judicial Retirement System of Texas Plan One (JRS1) and Judicial Retirement System of Texas Plan Two (JRS2)
- TRS the Teacher Retirement System of Texas (TRS) plan
- TESRS the Texas Emergency Services Retirement System (TESRS) plan

The ERS, LECOS, JRS2, TRS and TESRS plans are administered through trust; the JRS1 plan is on a pay-as-you-go basis. The Stations only participate in the TRS plan and the ORP.

(A Division of the University of Houston System)

Notes to Basic Financial Statements

August 31, 2019 and 2018

TRS Plan

The Retirement System is the administrator of the TRS plan, a cost-sharing multiple-employer defined benefit pension plan, with a special funding situation for certain employers. No on-behalf payments were made by the State for the Stations.

The employers of the TRS plan include the State, TRS, the State's public schools, education service centers, charter schools, and community and junior colleges. All employees of public, state-supported education institutions in Texas who are employed for one-half or more of the standard work load and not exempted from membership under Texas Government Code, Title 8, Section 822.002, are covered by the system. Employees of TRS and State colleges, universities and medical schools are members of the TRS plan.

The TRS plan provides retirement, disability annuities, and death and survivor benefits. The benefit and contribution provisions of the TRS plan are authorized by State law and may be amended by the Legislature. The pension benefit formulas are based on members' average annual compensation and years of service credit. The standard annuity is 2.3% of the average of the five highest annual salaries multiplied by years of service credit. For grandfathered members who were hired on or before August 31, 2005, and meet certain criteria, the standard annuity is based on the average of the three highest annual salaries. The plan does not provide automatic cost of living adjustments (COLA).

The audited Comprehensive Annual Financial Report (CAFR) for TRS may be obtained from:

Teacher Retirement System of Texas 1000 Red River Street Austin, Texas 78701-2698 http://www.trs.state.tx.us/about/documents/cafr.pdf#CAFR

For the years ended August 31, 2019 and 2018, the Stations' contributions to the TRS plan were \$393,159 and \$348,079, respectively. The contribution rates for the employers and the members are presented in the table below:

Required Contribution Rates	Year Ended August 31, 2019	Year Ended August 31, 2018
Employer (the Stations)	6.80%	6.80%
Members	7.70%	7.70%

The total pension liability is determined by annual actuarial valuations. The table below presents the actuarial methods and assumptions used to measure the total pension liability as of the August 31, 2018, 2017, 2016, 2015 and 2014, measurement dates.

(A Division of the University of Houston System)

Notes to Basic Financial Statements

August 31, 2019 and 2018

	2018	2017–2015	2014
Actuarial Valuation Date	August 31, 2018	August 31, 2017, 2016 and 2015	August 31, 2014
Actuarial Cost Method	Individual Entry Age Normal	Individual Entry Age Normal	Individual Entry Age Normal
Amortization Method	Level Percent of Payroll, Floating Market Value	Level Percent, Open	Level Percent, Open
Actuarial Assumptions: Discount Rate	6.91%	8.00%	8.00%
Investment Rate of Return	8.00%	8.00%	8.00%
Long-term Expected Rate of Return	7.25%	-	-
Municipal Bond Rate	3.69%	-	-
Inflation	2.30%	2.50%	3.00%
Salary Increase, Including Inflation	3.05% to 9.05%	3.50% to 9.50%	4.25% to 7.25%
Mortality: Active	90% of the RP-2014 Employee Mortality for males and females with full generational projection using Scale BB	90% of the RP-2014 Employee Mortality for males and females	1994 Group Annuity Mortality Table, set back six years for males and females
Postretirement	2018 TRS of Texas Healthy Pensioner Mortality Tables with full generation projection using Scale BB	2015 TRS of Texas Healthy Pensioner Mortality Tables	Client-specific tables multiplied by 80%
Ad Hoc Postemployment Benefit Changes	None	None	None

The actuarial assumptions used in the 2018 actuarial valuations were primarily based on the results of an actuarial experience study for the three-year period ended August 31, 2017. The actuarial assumptions used in the 2017, 2016 and 2015 actuarial valuations were primarily based on the results of an actuarial experience study for the four-year period ended August 31, 2014, and adopted in September 2015.

There have been no changes to the benefit provisions of the plan since the prior measurement date.

The discount rate used to measure the total pension liability was 6.91% and 8.00% for the years ended August 31, 2019 and 2018, respectively. The projected cash flows into and out of the pension plan assumed that active members, employers and the non-employer contributing entity make their contributions at the statutorily required rates. It is assumed that future employer and state contributions will be 7.76% of payroll. This includes a factor for the rehired retirees and the Non-OASDI (old age, survivor and disability insurance) surcharge. Based on these assumptions, the pension plan's fiduciary net position and future contributions were sufficient to finance the benefit payments until the year 2069. As a result, the long-term expected rate of return on pension plan investments was applied to projected benefit payments through the year 2069, and the municipal bond rate was applied to all benefit payments after that date.

The long-term expected rate of return on plan investments was developed using a building-block method with assumptions, including asset class of investment portfolio, target allocation, real rate of return on investments and inflation factor. Under this method, best estimate ranges of expected future real rates of return (net of investment expense and inflation) are developed for each major asset class. These ranges are combined to produce the long-term expected rate of return by weighing the expected future real rates of return by the target asset allocation percentage and by adding expected inflation.

(A Division of the University of Houston System)

Notes to Basic Financial Statements

August 31, 2019 and 2018

The target allocation and best estimates of geometric real rates of return for each major asset class for the plan's investment portfolio for the measurement period ended August 31, 2018, are presented below:

Asset Class	Target Allocation	Long-term Expected Geometric Real Rate of Return	
Global Equity		_	
U.S. Treasury	18%	5.7%	
Non-U.S. Developed	13%	6.9%	
Emerging Markets	9%	9.0%	
Directional Hedge Funds	4%	3.5%	
Private Equity	13%	10.2%	
Stable Value			
U.S. Treasury	11%	1.1%	
Absolute Return	0%	0.0%	
Stable Value Hedge Funds	4%	3.1%	
Cash	1%	-0.3%	
Real Return			
Global Inflation Linked Bonds	3%	0.7%	
Real Assets	14%	5.2%	
Energy and Natural Resources	5%	7.5%	
Commodities	0%	0.0%	
Risk Parity			
Risk Parity	5%	3.7%	
Total	100%	_	

Sensitivity analysis was performed on the impact of changes in the discount rate on the proportionate share of the Stations' net pension liability as of August 31, 2019. The result of the analysis is presented in the table below:

Sensitivity of the Stations' Proportionate Share of the Net Pension Liability to Changes in the Discount Rate

1% Decrease		Current Discount		1% Increase	
	(5.91%)	Rate (6.91%)		(7.91%)	
\$	12.658.651	\$	8.051.020	\$	4.929.633

The pension plan's fiduciary net position is determined using the economic resources measurement focus and the accrual basis of accounting, which is the same basis used by TRS. Benefits and refunds of contributions are recognized when due and payable in accordance with the terms of the plan. Investments are reported at fair value. The framework for measuring fair value is based on a hierarchy that gives the highest priority to the use of observable inputs in an active market and lowest priority to the use of unobservable inputs. More detailed information on the plan's investment policy, assets and fiduciary net position may be obtained from TRS' fiscal 2018 and 2017 CAFRs.

At August 31, 2019 and 2018, the Stations reported a liability of \$8,051,020 and \$2,887,317, respectively, for their proportionate share of the collective net pension liability. The collective net pension liability at August 31, 2019, was measured as of August 31, 2018, and the total pension liability used to calculate the

(A Division of the University of Houston System)

Notes to Basic Financial Statements

August 31, 2019 and 2018

net pension liability was determined by an actuarial valuation as of that date. The collective net pension liability at August 31, 2018, was measured as of August 31, 2017, and the total pension liability used to calculate the net pension liability was determined by an actuarial valuation as of that date. The Stations' proportion at August 31, 2018, was 0.0152381%, which was an increase from the 0.0116575% measured at the prior measurement date. The Stations' proportion of the collective net pension liability at August 31, 2019, was based on their contributions to the pension plan relative to the contributions of all the employers and the nonemployer-contributing entity to the plan for the period September 1, 2017 through August 31, 2018. The Stations' proportion of the collective net pension liability at August 31, 2018, was based on their contributions to the pension plan relative to the contributions of all the employers and the nonemployer-contributing entity to the plan for the period September 1, 2016 through August 31, 2017.

For the years ended August 31, 2019 and 2018, the Stations recognized pension expense of \$1,063,178 and \$174,960, respectively. At August 31, 2019, the Stations reported deferred outflows of resources and deferred inflows of resources related to pensions from the following sources:

	Deferred outflows of resources		Deferred inflows of resources	
Difference between expected and actual experience	\$	52,280	205,795	
Changes of assumptions		3,024,074	94,502	
Net difference between projected and actual investment return		-	159,146	
Change in proportion and contribution difference		1,534,329	255,762	
Contributions subsequent to the measurement date		393,159		
Total	\$	5,003,842	715,205	

At August 31, 2018, the Stations reported deferred outflows of resources and deferred inflows of resources related to pensions from the following sources:

	Deferred outflows of resources		Deferred inflows of resources
Difference between expected and actual experience	\$	54,534	201,017
Changes of assumptions		169,791	97,202
Net difference between projected and actual investment return		-	271,649
Change in proportion and contribution difference		8,690	380,943
Contributions subsequent to the measurement date		348,079	
Total	\$	581,094	950,811

The \$393,159 reported as deferred outflows of resources at August 31, 2019, resulting from contributions subsequent to the measurement date will be recognized as a reduction in net pension liability for the year ending August 31, 2019.

(A Division of the University of Houston System)

Notes to Basic Financial Statements

August 31, 2019 and 2018

Other amounts reported as deferred outflows and inflows of resources related to pensions at August 31, 2019, will be recognized in pension expense in the following years:

Year Ending August 31:		
2020	\$	867,821
2021		532,912
2022		464,012
2023		767,052
2024		754,826
Thereafter	_	508,855
	\$_	3,895,478

ERS Plan - Other Postemployment Benefits Plan

Employees Retirement System is the administrator of the State Retiree Health Plan (SRHP), a cost-sharing, multiple-employer defined benefit OPEB plan with a special funding situation. The special funding situation pertains to certain junior colleges, which does not include the Stations.

The 61 employers of SRHP include state of Texas agencies and universities, community and junior colleges, and other entities specified by the Legislature. Benefits are provided to retirees through the Texas Employees Group Benefits Program as authorized by Texas Insurance Code, Chapter 1551.

The SRHP provides postemployment health care, life and dental insurance benefits to retirees. The benefit and contribution provisions of the SRHP are authorized by state law and may be amended by the Legislature. Retirees must meet certain age and service requirements and have at least 10 years of service at retirement to participate in the plan. Surviving spouses and dependents of retirees are also covered by the plan. The plan does not provide automatic cost of living adjustments (COLAs).

The audited Comprehensive Annual Financial Report (CAFR) for Employees Retirement System may be obtained from:

Employees Retirement System of Texas 200 E. 18th Street Austin, Texas 78701

For the years ended August 31, 2019 and 2018, the Stations' contributions to the ERS plan were \$753,684 and \$75,497, respectively. The employer does not contribute toward dental or optional life insurance. Surviving spouses and their dependents do not receive an employer contribution. The contribution requirements for the employers in the measurement periods are presented in the table below.

(A Division of the University of Houston System)

Notes to Basic Financial Statements

August 31, 2019 and 2018

Required Employer Contribution Amounts	1 0		Year Ended August 31, 2018	
Retiree Only	\$	621.90	\$	617.30
Retiree & Spouse		1,334.54		970.98
Retiree & Children		1,099.06		854.10
Retiree & Family		1,811.70		1,207.78

Actuarial assumptions:

The total OPEB liability is determined by annual actuarial valuations. The table below presents the actuarial methods and assumptions used to measure the total OPEB liability as of the August 31, 2018 and 2017, measurement dates.

	2018	2017
Actuarial Valuation Date	August 31, 2018	August 31, 2017
Actuarial Cost Method	Entry Age	Entry Age
Amortization Method	Level Percent of Payroll, Open	Level Percent of Payroll, Open
Remaining Amortization Period	30 Years	30 Years
Actuarial Assumptions: Discount Rate	3.96%	3.51%
Inflation	2.50%	2.50%
Salary Increase, Including Inflation	2.50% to 9.50%	2.50% to 9.50%
Healthcare Cost and Trend Rate	7.30% for FY 2020, 7.40% for FY2021, 7.00% for FY2022, decreasing 0.50% per year to 4.50% for FY2027 and later years	8.50% for FY 2019, decreasing 0.50% per year to 4.50% for FY2027 and later years
Aggregate Payroll Growth	3.00%	3.00%
Retirement Age	Experience-based tables of rates that are specific to the class of employee	Experience-based tables of rates that are specific to the class of employee
Mortality: State Agency Members Service Retirees, Survivors and Other Inactive Members	2017 State Retirees of Texas Mortality table with a 1-year	2017 State Retirees of Texas Mortality table with a 1-year
	set forward for male CPO/CO members and Ultimate MP Projection Scale projected from the year 2017	set forward for male CPO/CO members and Ultimate MP Projection Scale projected from the year 2017
Disability Retirees	RP-2014 Disabled Retiree Mortality with Ultimate MP Projection Scale projected from year 2014	RP-2014 Disabled Retiree Mortality with Ultimate MP Projection Scale projected from year 2014
Active Members	RP-2014 Active Member Mortality with Ultimate MP Projection Scale projected from year 2014	RP-2014 Active Member Mortality with Ultimate MP Projection Scale projected from year 2014
Higher Education Members		
Service Retirees, Survivors and Other Inactive Members	Tables based on TRS experience with full generational projection using Scale BB from Base Year 2018	Tables based on TRS experience with full generational projection using Scale BB from Base Year 2014
Disability Retirees	Tables based on TRS experience with full generational projection using Scale BB from Base Year 2018 using a 3-year set forward and minimum mortality rates of four per 100 male members and two per 100 female members	Tables based on TRS experience with full generational projection using Scale BB from Base Year 2014 using a 3-year set forward and minimum mortality rates of four per 100 male members and two per 100 female members
Active Members	Sex Distinct RP-2014 Employee Mortality multiplied by 90% with Ultimate MP Projection Scale from the year 2014	Sex Distinct RP-2014 Employee Mortality multiplied by 90% with full generational projection using Scale BB
Ad Hoc Postemployment Benefit Changes	None	None

(A Division of the University of Houston System)

Notes to Basic Financial Statements

August 31, 2019 and 2018

Many of the actuarial assumptions used in the valuation were primarily based on the results of actuarial experience studies performed by the ERS and TRS retirement plan actuaries for the period September 1, 2011 to August 31, 2016, for state agency members and for the period September 1, 2010 to August 31, 2017, for higher education members. The mortality rates were based on the tables identified in the table above titled *Actuarial Methods and Assumptions*.

The following assumptions and other inputs have been adopted since the prior valuation to reflect plan experience and trends as expected by ERS and the actuaries attesting to the results of the valuation:

- a) Demographic assumptions (including rates of retirement, disability, termination, mortality, and assumed salary increases) for higher education members have been updated to reflect assumptions recently adopted by the Trustees from TRS;
- b) Assumed expenses, assumed Per Capita Health Benefit Costs and assumed Health Benefit Cost, Retiree Contribution and expense trends have been updated to reflect recent experience and its effects on our short-term expectations;
- c) Percentage of current retirees and their spouses not yet eligible to participate in the HealthSelect Medicare Advantage plan and future retirees and their spouses who will elect to participate in the plan at the earliest date at which coverage can commence;
- d) Percentage of future retirees assumed to be married and electing coverage for their spouse have been updated to reflect recent plan experience and expected trends; and,
- e) Discount rate assumption was increased from 3.51% to 3.96% to utilize the yield or index rate for 20-year, tax-exempt general obligation municipal bonds rated AA/Aa (or equivalent) or higher in effect on the measurement date.

The only benefit revisions that have been adopted since the prior valuation for retirees and dependents for whom Medicare is not primary is an increase in the out-of-pocket maximum for both HealthSelect and Consumer Directed HealthSelect plans.

The discount rate that was used to measure the total OPEB liability is the municipal bond rate of 3.96% as of the end of the measurement year; as of the beginning of the measurement year, the discount rate was 3.51%. The source of the municipal bond rate was the Bond Buyer Index of general obligation bonds with 20 years to maturity and mixed credit quality. Projected cash flows into the plan are equal to projected benefit payments out of the plan. As the plan operates essentially on a pay as you go basis and is not intended to accumulate assets, there is no long-term expected rate of return. ERS' board of trustees adopted an amendment to the investment policy in August 2017 to require that all funds in this plan be invested in short-term fixed income securities and specify that the expected rate of return on these investments be at least 2.4%. The investment rate of return used to calculate the projected earnings on OPEB plan investments was 3.51%. At August 31, 2018, the plan fiduciary net position as a percentage of the total OPEB liability was 1.27%.

Sensitivity analysis was performed on the impact of changes in the discount rate on the proportionate share of the Station's net OPEB liability. The result of the analysis is presented in the table below.

(A Division of the University of Houston System)

Notes to Basic Financial Statements

August 31, 2019 and 2018

Sensitivity of the Stations' Proportionate Share of the Net OPEB Liability to Changes in the Discount Rate

1% Decrease (2.96%)		 Current Discount Rate (3.96%)		1% Increase (4.96%)	
\$	8,507,498	\$ 7,741,522	\$	6,150,324	

Sensitivity analysis was performed on the impact of changes in the healthcare cost trend rates on the proportionate share of the Station's net OPEB liability. The result of the analysis is presented in the table below:

Sensitivity of the Stations' Proportionate Share of the Net OPEB Liability to Changes in the Healthcare Trend Rates

(6.3°)	% Decrease % decreasing to 3.5%)	Cost (7.3°	ent Healthcare Trend Rates decreasing to 4.5%)	(8.3)	% Increase % decreasing to 5.5%)
\$	6,068,524	\$	7,741,522	\$	8,581,338

The OPEB plan's fiduciary net position is determined using economic resources measurement focus and accrual basis of accounting, which is the same basis used by ERS. Benefits and refunds of contributions are recognized when due and payable in accordance with the terms of the plan. Investments of the Other Employee Benefit Trust Fund are reported at fair value in accordance with GASB Statement No. 72, *Fair Value Measurement and Application*. The fair value of investments is based on published market prices and quotations from major investment brokers at available current exchange rates. However, corporate bonds in general are valued based on currently available yields of comparable securities by issuers with similar credit ratings. More detailed information on the plan's investment valuation, investment policy, assets, and fiduciary net position may be obtained from ERS' fiscal 2018 and 2017 CAFRs.

At August 31, 2019 and 2018, the Stations reported a liability of \$7,741,522 and \$2,046,620, respectively for their proportionate share of the collective net OPEB liability. The collective net OPEB liability at August 31, 2019, was measured as of August 31, 2018, and the total OPEB liability used to calculate the net OPEB liability was determined by an actuarial valuation as of that date. The collective net OPEB liability at August 31, 2018, was measured as of August 31, 2017, and the total OPEB liability used to calculate the net OPEB liability was determined by an actuarial valuation as of that date. The Stations' proportion at August 31, 2018, was 0.0241780%, which was an increase from the 0.0060066% measured at the prior measurement date. The Stations' proportion of the collective net OPEB liability at August 31, 2019, was based on their contributions to the OPEB plan relative to the contributions of all the employers and the nonemployer-contributing entity to the plan for the period September 1, 2017 through August 31, 2018. The Stations' proportion of the collective net OPEB liability at August 31, 2018, was based on their contributions to the OPEB plan relative to the contributions of all the employers and the nonemployer-contributing entity to the plan for the period September 1, 2016 through August 31, 2017.

(A Division of the University of Houston System)

Notes to Basic Financial Statements

August 31, 2019 and 2018

For the years ended August 31, 2019 and 2018, the Stations recognized OPEB expense of \$1,421,365 and \$734,238, respectively. At August 31, 2019, the Stations reported deferred outflows of resources and deferred inflows of resources related to pensions from the following sources:

	_	ferred outflows of resources	Deferred inflows of resources	
Differences between expected and actual experience	\$	-	262,533	
Changes of assumptions		-	2,638,389	
Net difference between projected and actual				
investment return		3,393	-	
Effect of change in proportion and contribution difference		6,740,233	-	
Contributions subsequent to the measurement date		17,466		
Total	\$	6,761,092	2,900,922	

At August 31, 2018, the Stations reported deferred outflows of resources and deferred inflows of resources related to pensions from the following sources:

	Defe of	Deferred inflows of resources	
Differences between expected and actual experience	\$	-	24,594
Changes of assumptions		-	427,924
Net difference between projected and actual			
investment return		606	-
Contributions subsequent to the measurement date		20,736	
Total	\$	21,342	452,518

The \$17,466 reported as deferred outflows of resources at August 31, 2019, resulting from contributions subsequent to the measurement date will be recognized as a reduction in net OPEB liability for the year ending August 31, 2020.

Other amounts reported as deferred outflows and inflows of resources related to pensions at August 31, 2019, will be recognized in pension expense in the following years:

Year Ending August 31:		
2020	\$	758,546
2021		758,546
2022		758,546
2023		866,390
2024		700,676
Thereafter	,	
	\$	3,842,704

(A Division of the University of Houston System)

Notes to Basic Financial Statements

August 31, 2019 and 2018

Optional Retirement Program

The State of Texas has also established an Optional Retirement Program (the ORP) for institutions of higher education. Participation in the ORP is in lieu of participation in the TRS. The ORP is an individualized defined contribution plan which provides for the purchase of annuity or mutual fund contracts.

For employees participating prior to September 1, 1995, the contributions to the ORP by the Stations and by each participant during fiscal year 2009 were 8.50% of the participants' annual compensation. For employees hired on September 1, 1995, or later, the percentages of the Stations' and participants' contributions were 6% of the participants' annual compensation. The percentages are established by the Texas Legislature and may fluctuate over time. Employee contribution rates for 2019 and 2018 are 6.65% for ORP participants. The State contribution rate for the ORP is 6.6% for 2019 and 2018. Contributions to the plan by the Stations and employee contributions were not material for 2019 and 2018. Since these are individual investment product contracts, the State has no additional or unfunded liability for the ORP. These contributions represent 100% of the required contribution.

(14) Leases

The Stations have entered into operating leases for various business purposes, including a tower antenna; fundraising software; utility van; fax and copy machine and KUHT server; web host connection in support of their operations; transmitting facility; and other equipment. The Stations have short- and long-term operating leases. During the years ended August 31, 2019 and 2018, lease expense was \$431,125 and \$419,848, respectively.

Future minimum lease payments under noncancellable operating lease agreements are as follows:

Year Ending August 31:	
2020	\$ 193,073
2021	198,151
2022	203,381
2023	208,768
2024	208,364
2025 - 2029	1,041,752
2030 - 2034	1,207,676
2034 - 2039	1,299,622
	\$ 4,560,787

(15) Transactions Between Primary Institution and Component Unit

Cash expenditures made by HPMF on behalf of the Stations, such as expenditures associated primarily with fundraising for the Stations and production of the Stations' local programs, are recorded as revenues and expenses for the Stations. Such cash expenditures for the fiscal years ended August 31, 2019 and 2018, amounted to \$2,624,104 and \$2,975,731, respectively, and have been included in the contributions, special events and production service revenues and in operating expenses in the accompanying statements of revenues, expenses and changes in net position.

(A Division of the University of Houston System)

Notes to Basic Financial Statements

August 31, 2019 and 2018

(16) Income Taxes

The UH System, of which the Stations are a division, is a university established as an agency of the State of Texas prior to 1969, and is qualified as a governmental entity not generally subject to federal income tax by reason of being a state or political subdivision thereof, or an integral part of a state or political subdivision thereof or an entity whose income is excluded from gross income for federal income tax purposes under Section 115 of the Internal Revenue Code of 1986 (IRC). However, as a state college or university, the UH System is subject to unrelated business income pursuant to IRC Section 511(a)(2)(B). No material unrelated business income tax was incurred for the years ended August 31, 2019 and 2018. HPMF, whose purpose is to raise money for the Stations, is exempt from income taxes under IRC Section 501(a) as an organization described in IRC Section 501(c)(3). No material unrelated business income tax was incurred by HPMF for the years ended August 31, 2019 and 2018. Accordingly, no provision for income taxes has been made in the accompanying financial statements.

(17) Risk Management

The Stations and HPMF are exposed to various risks of loss related to torts, injuries to employees and natural disasters. The UH System and HPMF carry commercial insurance to cover losses to which they may be exposed.

(18) Long-term Liabilities

The changes in long-term liabilities for the Stations for the year ended August 31, 2019, were as follows:

Business-type Activities	Balance, August 31, 2018	Decreases	Balance, August 31, 2019	Amounts Due in One Year
Notes payable: HPM Chiller replacement	\$ 96,526	80,385	16,141	16,141

The changes in long-term liabilities for the Stations for the year ended August 31, 2018, were as follows:

	Balances, August 31,		Balances, August 31,	Amounts Due in
Business-type Activities	 2017	Decreases	2018	One Year
Notes payable:				
HPM Chiller replacement	\$ 175,077	78,551	96,526	82,179

The HPM Chiller was purchased by the UH System for the Stations. The note is unsecured and bears interest at 2.31% payable monthly. The Stations will be repaying the note remaining balance of \$16,141 in the year ended August 31, 2020.

The changes in long-term liabilities for HPMF for the year ended August 31, 2018, were as follows.

(A Division of the University of Houston System)

Notes to Basic Financial Statements

August 31, 2019 and 2018

		Balance, August 31,		Balance, August 31,	Amounts Due in
Business-type Activities		2017	Decreases	2018	One Year
Pledge payable to primary institution	\$_	120,000	120,000	0	0_

(19) Future Change in Accounting Principle

The GASB recently issued its Statement No. 84 (GASB No. 84), *Fiduciary Activities*. The Statement establishes criteria for identifying fiduciary activities of all state and local governments. The focus of the criteria generally is on (1) whether a government is controlling the assets of the fiduciary activity and (2) the beneficiaries with whom a fiduciary relationship exists. Separate criteria are included fiduciary component units and postemployment benefit arrangements that are fiduciary activities. An activity meeting the criteria should be reported in a fiduciary fund in the basic financial statements. Governments with activities meeting the criteria should present a statement of fiduciary net position and a statement of changes in fiduciary net position. The Stations expects to first apply GASB No. 84 during the year ending August 31, 2020, using a retrospective recognition method. The impact of applying the Statement has not been determined.

The GASB recently issued its Statement No. 87 (GASB No. 87), *Leases*. The Statement establishes increases the usefulness of governments' financial statements by requiring recognition of certain lease assets and liabilities for leases that previously were classified as operating leases and recognized as inflows of resources or outflows of resources based on the payment provisions of the contract. The Stations expects to first apply GASB No. 87 during the year ending August 31, 2021, using a prospective recognition method. The impact of applying the Statement has not been determined.

REQUIRED SUPPLEMENTARY INFORMATION

Internal Audit 05/21/20 45 of 79

(A Division of the University of Houston System)

Schedule of Houston Public Media's Proportionate Share of the Net Pension Liability

Teacher Retirement System of Texas Plan

Year Ended August 31, 2019

	_	2019	2018	2017	2016	2015
Houston Public Media's Proportion of the Net Pension Liability		0.0152381%	0.0116575%	0.0097372%	0.0098429%	0.0111260%
Houston Public Media's Proportionate Share of the Net Pension Liability	\$	8,051,020	2,887,317	3,788,573	3,487,671	2,972,528
Houston Public Media's Covered Payroll	\$	4,981,187	3,631,247	3,967,210	3,784,423	4,078,174
Houston Public Media's Proportionate Share of the Net Pension Liability as a Percentage of its Covered Payroll		161.63%	79.51%	92.75%	92.16%	72.89%
Houston Public Media's Plan Fiduciary Net Position as a Percentage of the Total Pension Liability		73.74%	82.17%	78.00%	78.43%	83.25%

Significant assumptions and other inputs used to measure the total pension liability in the 2018, 2017, 2016, 2015 and 2014 actuarial valuations were as follows:

	2018	2017–2015	2014
Actuarial Valuation Date	August 31, 2018	August 31, 2017, 2016 and 2015	August 31, 2014
Actuarial Cost Method	Individual Entry Age Normal	Individual Entry Age Normal	Individual Entry Age Normal
Amortization Method	Level Percent of Payroll, Floating Market Value	Level Percent, Open	Level Percent, Open
Actuarial Assumptions: Discount Rate	6.91%	8.00%	8.00%
Investment Rate of Return	8.00%	8.00%	8.00%
Long-term Expected Rate of Return	7.25%	-	-
Municipal Bond Rate	3.69%	-	-
Inflation	2.30%	2.50%	3.00%
Salary Increase, Including Inflation	3.05% to 9.05%	3.50% to 9.50%	4.25% to 7.25%
Mortality: Active	90% of the RP-2014 Employee Mortality for males and females with full generational projection using Scale BB	90% of the RP-2014 Employee Mortality for males and females	1994 Group Annuity Mortality Table, set back six years for males and females
Postretirement	2018 TRS of Texas Healthy Pensioner Mortality Tables with full generation projection using Scale BB	2015 TRS of Texas Healthy Pensioner Mortality Tables	Client-specific tables multiplied by 80%
Ad Hoc Postemployment Benefit Changes	None	None	None

(A Division of the University of Houston System)

Schedule of Houston Public Media's Contributions for Net Pension Liability

Teacher Retirement System of Texas Plan

Year Ended August 31, 2019

Contributions	 2019	2018	2017	2016	2015	2014
Statutorily Required Contributions	\$ 393,159	348,079	279,606	263,636	300,321	282,076
Contributions in Relation to the Statutorily Required Contributions	\$ 393,159	348,079	279,606	263,636	300,321	282,076
Contribution Deficiency (Excess)	\$ -	-	-	-	-	-
Houston Public Media's Covered-Employee Payroll	\$ 5,149,204	4,981,187	3,631,247	3,303,303	3,784,423	4,078,174
Contributions as a Percentage of Covered-Employee Payroll	7.64%	6.99%	7.70%	7.98%	7.94%	6.92%

Actuarial Assumptions

The following assumptions were developed and recommended based on an experience study performed in 2018:

- Investment Rate of Return 7.25% per annum, compounded annually, composed of an assumed 2.30% inflation rate and a 4.95% real rate of return, net of investment expenses.
- Mortality Rates Active Mortality: RP-2014 Employee Mortality Tables for males and females multiplied by 90% with full generational projection using Scale BB.
- Rates of Salary Increases Inflation rate of 2.30%, plus productivity component of 0.75%, plus step-rate/promotional component.
- Postretirement Mortality The 2018 TRS of Texas Healthy Pensioner Mortality Tables, with full generational projection using Scale BB, used for service retirement annuitants, beneficiaries and survivors.

(A Division of the University of Houston System)

Schedule of Houston Public Media's Proportionate Share of the Net OPEB Liability Employees Retirement System of Texas Plan

Year Ended August 31, 2019

	_	2019	2018
Houston Public Media's Proportion of the Net OPEB Liability		0.02417803%	0.00600658%
Houston Public Media's Proportionate Share of the Net OPEB Liability	\$	7,741,522	2,046,620
Houston Public Media's Covered Payroll	\$	5,206,072	6,159,708
Houston Public Media's Proportionate Share of the Net OPEB Liability as a Percentage of its Covered Payroll		148.70%	33.23%
Houston Public Media's Plan Fiduciary Net Position as a Percentage of the OPEB		1.27%	2.04%

(A Division of the University of Houston System)

Schedule of Houston Public Media's Proportionate Share of the Net OPEB Liability (Continued)

Employees Retirement System of Texas Plan

Year Ended August 31, 2019

Significant assumptions and other inputs used to measure the total OPEB liability in the 2018 and 2017 actuarial valuations were as follows:

	2018	2017		
Actuarial Valuation Date	August 31, 2018	August 31, 2017		
Actuarial Cost Method	Entry Age	Entry Age		
Amortization Method	Level Percent of Payroll, Open	Level Percent of Payroll, Open		
Remaining Amortization Period	30 Years	30 Years		
Actuarial Assumptions: Discount Rate	3.96%	3.51%		
Inflation	2.50%	2.50%		
Salary Increase, Including Inflation	2.50% to 9.50%	2.50% to 9.50%		
Healthcare Cost and Trend Rate	7.30% for FY 2020, 7.40% for FY2021, 7.00% for FY2022, decreasing 0.50% per year to 4.50% for FY2027 and later years	8.50% for FY 2019, decreasing 0.50% per year to 4.50% for FY2027 and later years		
Aggregate Payroll Growth	3.00%	3.00%		
Retirement Age	Experience-based tables of rates that are specific to the class of employee	Experience-based tables of rates that are specific to the class of employee		
Mortality: State Agency Members Service Retirees, Survivors and Other Inactive Members	2017 State Retirees of Texas Mortality table with a 1-year set forward for male CPO/CO members and Ultimate MP Projection Scale projected from the year 2017	2017 State Retirees of Texas Mortality table with a 1-year set forward for male CPO/CO members and Ultimate MP Projection Scale projected from the year 2017		
Disability Retirees	RP-2014 Disabled Retiree Mortality with Ultimate MP Projection Scale projected from year 2014	RP-2014 Disabled Retiree Mortality with Ultimate MP Projection Scale projected from year 2014		
Active Members	RP-2014 Active Member Mortality with Ultimate MP Projection Scale projected from year 2014	RP-2014 Active Member Mortality with Ultimate MP Projection Scale projected from year 2014		
Higher Education Members Service Retirees, Survivors and Other Inactive Members	Tables based on TRS experience with full generational projection using Scale BB from Base Year 2018	Tables based on TRS experience with full generational projection using Scale BB from Base Year 2014		
Disability Retirees	Tables based on TRS experience with full generational projection using Scale BB from Base Year 2018 using a 3-year set forward and minimum mortality rates of four per 100 male members and two per 100 female members	Tables based on TRS experience with full generational projection using Scale BB from Base Year 2014 using a 3-year set forward and minimum mortality rates of four per 100 male members and two per 100 female members		
Active Members	Sex Distinct RP-2014 Employee Mortality multiplied by 90% with Ultimate MP Projection Scale from the year 2014	Sex Distinct RP-2014 Employee Mortality multiplied by 90% with full generational projection using Scale BB		
Ad Hoc Postemployment Benefit Changes	None	None		

(A Division of the University of Houston System)

Schedule of Houston Public Media's Contributions for Other Postemployment Benefits Employees Retirement System of Texas Plan

Year Ended August 31, 2019

	_	2019	2018	2017
Statutorily Required Contributions	\$	17,466	20,736	807,216
Contributions in Relation to the Statutorily Required Contributions	\$	17,466	20,736	807,216
Contribution Deficiency (Excess)	\$	-	-	-
Houston Public Media's Covered-Employee Payroll	\$	2,978,740	5,206,072	6,159,708
Contributions as a Percentage of Covered-Employee Payroll		0.59%	0.40%	13.10%

Actuarial Assumptions

Reference the table on the prior page related to assumptions that were developed and recommended based on an experience study performed in 2018 and 2017.

SUPPLEMENTARY INFORMATION

Internal Audit 05/21/20 51 of 79

(A Division of the University of Houston System)

Primary Institution Schedule of Functional Expenses

Year Ended August 31, 2019

Class	Programming and production (PRD)	Broadcasting, engineering and technical (BET)	Program information (PGM)	Total	Fundraising and membership development (FND)	Management and general (MGT)	Underwriting and grant solicitation (UND)	Total	Grand Total
Salaries and wages	\$ 3,111,738	922,958	_	4,034,696	281,225	1,097,896	_	1,379,121	5,413,817
Fringe benefits	916,447	256,336	-	1,172,783	85,594	2,214,533	_	2,300,127	3,472,910
Financial and legal services		23,928	=	23,928	332	270,888	-	271,220	295,148
Fundraising	17,707	5,001	=	22,708	410,922	12,787	-	423,709	446,417
Membership fees	30,187	1,042	-	31,229	1,140	37,231	-	38,371	69,600
Other expenses	334,150	238,922	3,969	577,041	1,341,623	1,247,770	316,946	2,906,339	3,483,380
Mail services	1,118	1,676	67	2,861	169,621	3,286	113	173,020	175,881
Printing and reproduction services	431	-	250	681	89,894	6,602	-	96,496	97,177
Professional services	62,087	-	-	62,087	122,463	173,649	-	296,112	358,199
Program rights	3,946,875	92,436	-	4,039,311	-	54,120	-	54,120	4,093,431
Rental and leases	109,962	295,864	-	405,826	1,482	23,817	-	25,299	431,125
Repairs and maintenance	26,719	182,072	-	208,791	-	84,108	-	84,108	292,899
Supplies and materials	31,881	66,716	681	99,278	163,744	596,525	194	760,463	859,741
Telephone	-	192,746	-	192,746	15	1,220	-	1,235	193,981
Travel	29,941	5,598	-	35,539	9,227	20,390	2,100	31,717	67,256
Utilities	-	289,111	-	289,111	-	-	-	-	289,111
Broadcasting fees	75			75					75
In-kind	8,619,318	2,574,406 325,429	4,967	11,198,691 325,429	2,677,282	5,844,822 3,027,418	319,353	8,841,457 3,027,418	20,040,148 3,352,847
	\$ 8,619,318	2,899,835	4,967	11,524,120	2,677,282	8,872,240	319,353	11,868,875	23,392,995
Percentage of total expenses before depreciation	37%	12%	%	49%	11%	39%	1%	51%	100%

(A Division of the University of Houston System)

Component Unit (HPMF) Schedule of Functional Expenses

Year Ended August 31, 2019

Class		Grants to Primary	Programming and production (PRD)	Broadcasting, engineering and technical (BET)	Program information (PGM)	Fundraising and membership development (FND)	Management and general (MGT)	Underwriting and grant solicitation (UND)	Innovation and Sustainability	Grand Total
Financial and legal services	\$	-	-	-	-	336	116,930	-	-	117,266
Fundraising		=	27,873	-	=	397,539	8,228	1,329	=	434,969
Grants to KUHF-FM		6,291,874	-	-	-	-	-	=	-	6,291,874
Grants to KUHT-TV		6,291,874	-	-	-	-	-	-	-	6,291,874
Innovation and sustainability grants		-	-	-	-	-	-	=	2,020,268	2,020,268
Membership fees		-	-	-	-	780	1,708	-	=	2,488
Other expenses		-	84,804	-	6,953	485,121	24,061	1,113,392	-	1,714,331
Mail services		-	-	-	-	165,029	13	-	=	165,042
Printing and reproduction services		-	94	-	-	89,245	5,677	-	-	95,016
Professional services		-	23,300	44,400	-	77,078	20,402	-	-	165,180
Program rights		-	-	-	-	-	-	=	=	-
Rental and leases		-	1,154	-	-	1,219	18	-	-	2,391
Repairs and maintenance		-	-	-	-	-	691	-	-	691
Supplies and materials		-	-	-	-	162,568	624	113	-	163,305
Telephone		-	-	-	-	15	-	-	-	15
Travel	_					2,669	1,651			4,320
	\$_	12,583,748	137,225	44,400	6,953	1,381,599	180,003	1,114,834	2,020,268	17,469,030

(A Division of the University of Houston System)

Primary Institution Schedule of Functional Expenses

Year Ended August 31, 2018

						Fundraising				
	Progran		Broadcasting,	D		and	Managamant	Underwriting		
	and produc		engineering and technical	Program information		membership development	Management and general	and grant solicitation		
Class	(PR)		(BET)	(PGM)	Total	(FND)	(MGT)	(UND)	Total	Grand total
Salaries and wages	\$ 3,25	7,336	968,438	-	4,225,774	158,585	936,226	42,334	1,137,145	5,362,919
Fringe benefits	46	1,857	137,943	1,220	601,020	25,277	751,564	6,198	783,039	1,384,059
Financial and legal services		30	16,665	-	16,695	470	316,295	-	316,765	333,460
Fundraising		2,308	8,260	440	11,008	562,030	23,516	-	585,546	596,554
Membership fees	2	8,173	13,884	-	42,057	-	30,320	892	31,212	73,269
Other expenses	39	1,320	178,458	10	569,788	1,788,645	257,876	76	2,046,597	2,616,385
Mail services		687	3,744	-	4,431	126,794	1,831	139	128,764	133,195
Printing and reproduction services		263	-	-	263	91,308	9,969	-	101,277	101,540
Professional services	8	6,695	=	-	86,695	97,009	183,800	=	280,809	367,504
Program rights	4,10	6,291	121,869	-	4,228,160	-	-	-	-	4,228,160
Rental and leases		433	396,046	-	396,479	-	23,369	=	23,369	419,848
Repairs and maintenance		450	192,069	-	192,519	-	36,370	=	36,370	228,889
Supplies and materials		8,317	78,389	-	86,706	169,750	28,575	479	198,804	285,510
Telephone		20	185,305	-	185,325	-	150	-	150	185,475
Travel	2	3,890	2,902	9	26,801	10,930	13,798	-	24,728	51,529
Utilities			314,158	-	314,158		-			314,158
	8,36	8,070	2,618,130	1,679	10,987,879	3,030,798	2,613,659	50,118	5,694,575	16,682,454
In-kind			325,427		325,427	<u>-</u>	3,385,403		3,385,403	3,710,830
	\$8,36	8,070	2,943,557	1,679	11,313,306	3,030,798	5,999,062	50,118	9,079,978	20,393,284
Percentage of total expenses before depreciation		41%	14%	%	55%	15%	30%		45%	100%

(A Division of the University of Houston System)

Component Unit (HPMF) Schedule of Functional Expenses

Year Ended August 31, 2018

Class	Grants to Primary	Programming and production (PRD)	Broadcasting, engineering and technical (BET)	Program information (PGM)	Fundraising and membership development (FND)	Management and general (MGT)	Underwriting and grant solicitation (UND)	Grand Total
Financial and legal services \$	_	-	-	<u>-</u>	470	112,675	<u>-</u>	113,145
Fundraising	-	2,000	-	_	561,054	2,709	-	565,763
Grants to KUHF-FM	5,827,776	-	-	_	-	-	-	5,827,776
Grants to KUHT-TV	5,827,777	-	-	_	-	-	-	5,827,777
Innovation and sustainability grants	-	-	55,662	-	-	-	-	55,662
Membership fees	-	-	-	-	-	905	-	905
Other expenses	-	81,380	-	-	478,555	19,692	1,307,849	1,887,476
Mail services	-	-	-	-	117,286	985	1,235	119,506
Printing and reproduction services	-	-	-	-	90,886	9,137	-	100,023
Professional services	-	2,000	-	-	96,249	-	-	98,249
Rental and leases	-	128	-	-	-	180	-	308
Repairs and maintenance	-	-	-	-	-	591	-	591
Supplies and materials	-	181	-	-	167,515	9,000	783	177,479
Travel		5,227			5,581	635		11,443
\$	11,655,553	90,916	55,662	0	1,517,596_	156,509	1,309,867	14,786,103_

(A Division of the University of Houston System)

Combining Schedule of Revenues and Expenses by Station

Year Ended August 31, 2019

		KUHF-FM	KUHT-TV	Totals
Operating revenues:	_			
Contributions	\$	8,059,417	7,620,905	15,680,322
General support from the UH System		1,678,633	1,674,214	3,352,847
Program underwriting		1,679,686	1,633,030	3,312,716
Production service		647,047	603,222	1,250,269
CPB grants		503,912	1,459,759	1,963,671
Rental income		187,758	187,758	375,516
Special events		-	7,013	7,013
Royalties		-	4,993	4,993
Other	_	164,218	130,114	294,332
Total operating revenues	_	12,920,671	13,321,008	26,241,679
Operating expenses:				
Salaries and wages		2,706,967	2,706,850	5,413,817
Fringe benefits		1,725,483	1,747,427	3,472,910
Financial and legal services		131,001	164,147	295,148
Fundraising		140,268	306,149	446,417
Membership fees		20,478	49,122	69,600
Other expenses		2,485,336	998,044	3,483,380
Mail services		89,382	86,499	175,881
Printing and reproduction services		48,810	48,367	97,177
Professional services		244,220	113,979	358,199
Program rights		1,851,642	2,241,789	4,093,431
Rental and leases		178,273	252,852	431,125
Repairs and maintenance		125,993	166,906	292,899
Supplies and materials		437,004	422,737	859,741
Telephone		97,272	96,709	193,981
Travel		23,453	43,803	67,256
Utilities		141,505	147,606	289,111
Broadcasting fees		38	37	75
In-kind		1,678,633	1,674,214	3,352,847
Depreciation	_	34,080	943,586	977,666
Total operating expenses	_	12,159,838	12,210,823	24,370,661
Operating income	_	760,833	1,110,185	1,871,018
Nonoperating income (loss):				
Endowment distributions		(51,524)	(5,975)	(57,499)
Gain from endowment		27,831	18,930	46,761
Other nonoperating income	_	46,393	46,393	92,786
Total nonoperating income (loss)		22,700	59,348	82,048
Change in net position	\$_	783,533	1,169,533	1,953,066



Board of Regents University of Houston System Houston, Texas

As part of our audit of the financial statements of Houston Public Media (the Stations), a division of the University of Houston System (the UH System) as of and for the year ended August 31, 2019, we wish to communicate the following to you.

Audit Scope and Results

Auditor's Responsibility Under Auditing Standards Generally Accepted in the United States of America

An audit performed in accordance with auditing standards generally accepted in the United States of America is designed to obtain reasonable, rather than absolute, assurance about the financial statements. In performing auditing procedures, we establish scopes of audit tests in relation to the financial statements taken as a whole. Our engagement does not include a detailed audit of every transaction. Our engagement letter more specifically describes our responsibilities.

These standards require communication of significant matters related to the financial statement audit that are relevant to the responsibilities of those charged with governance in overseeing the financial reporting process. Such matters are communicated in the remainder of this letter or have previously been communicated during other phases of the audit. The standards do not require the auditor to design procedures for the purpose of identifying other matters to be communicated with those charged with governance.

An audit of the financial statements does not relieve management or those charged with governance of their responsibilities. Our engagement letter more specifically describes your responsibilities.

Qualitative Aspects of Significant Accounting Policies and Practices

Significant Accounting Policies

The Station's significant accounting policies are described in Note 2 of the audited financial statements.

Alternative Accounting Treatments

No matters are reportable.



Board of Regents University of Houston System Page 2

Management Judgments and Accounting Estimates

Accounting estimates are an integral part of financial statement preparation by management, based on its judgments. The following areas involve significant estimates for which we are prepared to discuss management's estimation process and our procedures for testing the reasonableness of those estimates:

- Net pension and other post-employment benefits liabilities
- Fair value of investments

Financial Statement Disclosures

The following areas involve particularly sensitive financial statement disclosures for which we are prepared to discuss the issues involved and related judgments made in formulating those disclosures:

- Fiscal year 2018 OPEB liability and revenue restatements
- Component Unit Houston Public Media Foundation (HPMF)
- Pension plans, optional retirement program and other post-employment benefits

Audit Adjustments

During the course of any audit, an auditor may propose adjustments to financial statement amounts. Management evaluates our proposals and records those adjustments, which, in its judgment, are required to prevent the financial statements from being materially misstated. A misstatement is a difference between the amount, classification, presentation or disclosure of a reported financial statement item and that which is required for the item to be presented fairly in accordance with the applicable financial reporting framework. Some adjustments proposed were not recorded because their aggregate effect is not currently material; however, they involve areas in which adjustments in the future could be material, individually or in the aggregate.

Areas in which adjustments were proposed include:

- Proposed audit adjustments recorded:
 - o Endowment investment income
 - Beginning net position
- Proposed audit adjustments not recorded:
 - O Attached is a summary of uncorrected misstatements we aggregated during the current engagement and pertaining to the latest period presented that were determined by management to be immaterial, both individually and in the aggregate, but more than trivial to the financial statements as a whole.

Auditor's Judgments About the Quality of the Stations' Accounting Principles

No matters are reportable.

Internal Audit 05/21/20 58 of 79

Board of Regents University of Houston System Page 3

<u>Difficulties Encountered in Performing the Audit</u>

Our audit requires cooperative effort between management and the audit team. During our audit, we found significant difficulties in working effectively on the following matters:

- Delays in providing supporting documentation for reconciliation of net position
- Significant post-closing entries provided by client during and after completion of fieldwork.

Other Material Communication

Listed below is another material communication between management and us related to the audit:

• Management representation letter (attached)

Internal Control Over Financial Reporting

In planning and performing our audit of the financial statements of the Stations as of and for the year ended August 31, 2019, in accordance with auditing standards generally accepted in the United States of America, we considered the Station's internal control over financial reporting (internal control) as a basis for designing our audit procedures for the purpose of expressing our opinion on the financial statements, but not for the purpose of expressing an opinion on the effectiveness of the Station's internal control. Accordingly, we do not express an opinion on the effectiveness of the Station's internal control.

Our consideration of internal control was for the limited purpose described in the preceding paragraph and was not designed to identify all deficiencies in internal control that might be material weaknesses or significant deficiencies and, therefore, material weaknesses or significant deficiencies may exist that were not identified. However, as discussed below, we identified certain deficiencies in internal control that we consider to be material weaknesses.

A deficiency in internal control exists when the design or operation of a control does not allow management or employees, in the normal course of performing their assigned functions, to prevent or detect and correct misstatements on a timely basis.

A material weakness is a deficiency, or a combination of deficiencies, in internal control, such that there is a reasonable possibility that a material misstatement of the Station's financial statements will not be prevented or detected and corrected on a timely basis.

A significant deficiency is a deficiency, or combination of deficiencies, in internal control that is less severe than a material weakness, yet important enough to merit attention by those charged with governance.

We observed the following matters that we consider to be material weaknesses and deficiencies.

Internal Audit 05/21/20 59 of 79

Board of Regents University of Houston System Page 4

Material Weaknesses

Restatement of 2018 Financial Statements

Prior year financial statements were restated to correct misstatements identified in OPEB liabilities, which resulted in a net decrease to 2018 ending net position. Furthermore, prior year financial statements were restated to correct material errors identified in revenues, which resulted in a net increase to 2018 ending net position. Overall, the restatements of 2018 financial statements resulted in a net increase to 2018 ending net position. We recommend management improve its financial statement review process by challenging inputs and outcomes.

<u>Deficiencies</u>

<u>Audit Adjustments</u>

As part of our audit procedures, we proposed several adjusting entries in order to properly account for revenue, net position and gain from endowment investments. We recommend internal accounting process be reviewed to determine what modifications, if any, should be made to existing processes and controls to capture and accurately record amounts so that adjustments necessary for accurate interim and annual financial statements are made. Existing processes should ensure that management timely review all reconciliations and supporting schedules associated with general ledger accounts impacted by these adjustments. Internal controls would be enhanced by documenting, through the utilization of a monthly closing checklist, the execution of these review processes.

This communication is intended solely for the information and use of management, the Board of Regents and others within the Stations, and is not intended to be, and should not be, used by anyone other than these specified parties.

March 10, 2020

BKD, LLP

Internal Audit 05/21/20 60 of 79

Houston Public Media

ATTACHMENT

This analysis and the attached "Schedule of Uncorrected Misstatements (Adjustments Passed)" reflect the effects on the financial statements if the uncorrected misstatements identified were corrected.

QUANTITATIVE ANALYSIS

	Before		Subsequent to	
	Misstatements	Misstatements	Misstatements	% Change
Current Assets	607,299	33,824	641,123	5.57%
Non-Current Assets & Deferred Outflows	17,394,172		17,394,172	
Current Liabilities	(1,164,325)	(17,086)	(1,181,411)	1.47%
Non-Current Liabilities & Deferred Inflows	(19,208,293)		(19,208,293)	
Current Ratio	0.522		0.543	4.02%
Total Assets & Deferred Outflows	18,001,471	33,824	18,035,295	0.19%
Total Liabilities & Deferred Inflows	(20,372,618)	(17,086)	(20,389,704)	0.08%
Total Net Position	2,371,147	(16,738)	2,354,409	-0.71%
	•			
Operating Revenues	(26,334,465)	(33,824)	(26,368,289)	0.13%
Operating Expenses	24,370,661	17,086	24,387,747	0.07%
Nonoperating (Revenues) Exp	10,738		10,738	
Change in Net Position	(1,953,066)	(16,738)	(1,969,804)	0.86%

Internal Audit 05/21/20 61 of 79

Client: Houston Public Media
Period Ending: August 31, 2019

Major Enterprise Fund

SCHEDULE OF UNCORRECTED MISSTATEMENTS (ADJUSTMENTS PASSED)

			Assets & Deferred Outflows		Liabilities & Deferred Inflows						Net Effect on F	ollowing Year
Description	Financial Statement Line Item	Factual (F), Judgmental (J) or Projected (P)	Current DR (CR)	Noncurrent DR (CR)	Current DR (CR)	Noncurrent DR (CR)	Operating Revenues DR (CR)	Operating Expenses DR (CR)	Nonoperating (Revenues) Exp DR (CR)	Net Position DR (CR)	Change in Net Position DR (CR)	Net Position DR (CR)
Accrual of August 2019 expenses	Operating Expenses Accounts Payable	F	0	0	(17,086)	0	0	17,086 17,086	0	0	(17,086) (17,086)	
Program revenue received in 2019 recorded in 2020	Accounts Receivable Operating Revenue	F	33,824 33,824	0	0	0	(33,824)	0	0	0	(33,824)	33,824
Total passed adjustments		- -	33,824	0	(17,086)	0	(33,824) Impact on Chang		0 ion	(16,738) (16,738)	(50,910)	50,910

Internal Audit 05/21/20 62 of 79



A SERVICE OF THE UNIVERSITY OF HOUSTON



March 10, 2020

BKD, LLPCertified Public Accountants
2700 Post Oak Boulevard, Suite 1500
Houston, Texas 77056

We are providing this letter in connection with your audits of our financial statements of Houston Public Media (the Stations), a division of the University of Houston System, as of and for the years ended August 31, 2019 and 2018. We confirm that we are responsible for the fair presentation of the financial statements in conformity with accounting principles generally accepted in the United States of America. We are also responsible for adopting sound accounting policies, establishing and maintaining effective internal control over financial reporting, operations and compliance, and preventing and detecting fraud.

Certain representations in this letter are described as being limited to matters that are material. Items are considered material, regardless of size, if they involve an omission or misstatement of accounting information that, in light of surrounding circumstances, makes it probable that the judgment of a reasonable person relying on the information would be changed or influenced by the omission or misstatement.

We confirm, to the best of our knowledge and belief, the following:

- 1. We have fulfilled our responsibilities, as set out in the terms of our engagement letter dated August 21, 2019, for the preparation and fair presentation of the financial statements in accordance with accounting principles generally accepted in the United States of America.
- 2. We acknowledge our responsibility for the design, implementation and maintenance of internal control relevant to the preparation and fair presentation of financial statements that are free from material misstatement, whether due to fraud or error.
- 3. We acknowledge our responsibility for the design, implementation and maintenance of internal control to prevent and detect fraud.

4343 Elgin Houston, TX 77204 713.748.8888 houstonpublicmedia.org

- 4. We have reviewed and approved a draft of the financial statements and related notes referred to above, which you prepared in connection with your audit of our financial statements. We acknowledge that we are responsible for the fair presentation of the financial statements and related notes.
- 5. We have provided you with:
 - (a) Access to all information of which we are aware that is relevant to the preparation and fair presentation of the financial statements such as records, documentation and other matters.
 - (b) Additional information that you have requested from us for the purpose of the audit.
 - (c) Unrestricted access to persons within the Stations from whom you determined it necessary to obtain audit evidence.
 - (d) All minutes of meetings of the governing body held through the date of this letter.
 - (e) All significant contracts and grants.
- 6. All transactions have been recorded in the accounting records and are reflected in the financial statements.
- 7. We have informed you of all current risks of a material amount that are not adequately prevented or detected by the Stations' procedures with respect to:
 - (a) Misappropriation of assets.
 - (b) Misrepresented or misstated assets, liabilities or net position.
- 8. We believe the effects of the uncorrected financial statement misstatements summarized in the attached schedule are immaterial, both individually and in the aggregate, to the financial statements taken as a whole.
- 9. We have no knowledge of any known or suspected:
 - (a) Fraudulent financial reporting or misappropriation of assets involving management or employees who have significant roles in internal control.
 - (b) Fraudulent financial reporting or misappropriation of assets involving others that could have a material effect on the financial statements.
- 10. We have no knowledge of any allegations of fraud or suspected fraud affecting the Stations received in communications from employees, customers, regulators, suppliers or others.

Internal Audit 05/21/20 64 of 79

- 11. We have disclosed to you the identity of the Stations' related parties and all the related party relationships and transactions of which we are aware. Related party relationships and transactions have been appropriately accounted for and disclosed in accordance with accounting principles generally accepted in the United States of America. We understand that the term related party refers to an affiliate; management, and members of their immediate families, component units; and any other party with which the Stations may deal if it can significantly influence, or be influenced by, the management or operating policies of the other. The term affiliate refers to a party that directly or indirectly controls, or is controlled by, or is under common control with us.
- 12. Except as reflected in the financial statements, there are no:
 - (a) Plans or intentions that may materially affect carrying values or classifications of assets and liabilities.
 - (b) Material transactions omitted or improperly recorded in the financial statements.
 - (c) Material gain/loss contingencies requiring accrual or disclosure, including those arising from environmental remediation obligations.
 - (d) Events occurring subsequent to the statement of net position date through the date of this letter requiring adjustment or disclosure in the financial statements.
 - (e) Agreements to purchase assets previously sold.
 - (f) Restrictions on cash balances or compensating balance agreements.
 - (g) Guarantees, whether written or oral, under which the Stations is contingently liable.
- 13. We have disclosed to you all known instances of noncompliance or suspected noncompliance with laws and regulations whose effects should be considered when preparing financial statements.
- 14. We have no reason to believe the Stations owes any penalties or payments under the Employer Shared Responsibility Provisions of the Patient Protection and Affordable Care Act nor have we received any correspondence from the IRS or other agencies indicating such payments may be due.
- 15. We have disclosed to you all known actual or possible litigation and claims whose effects should be considered when preparing the financial statements. The effects of all known actual or possible litigation and claims have been accounted for and disclosed in accordance with accounting principles generally accepted in the United States of America.

Internal Audit 05/21/20 65 of 79

- 16. Adequate provisions and allowances have been accrued for any material losses from:
 - (a) Uncollectible receivables.
 - (b) Purchase commitments in excess of normal requirements or above prevailing market prices.
- 17. Except as disclosed in the financial statements, we have:
 - (a) Satisfactory title to all recorded assets, and they are not subject to any liens, pledges or other encumbrances.
 - (b) Complied with all aspects of contractual and grant agreements, for which noncompliance would materially affect the financial statements.
- 18. We have not been designated as a potentially responsible party (PRP or equivalent status) by the Environmental Protection Agency (EPA) or other cognizant regulatory agency with authority to enforce environmental laws and regulations.
- 19. With regard to deposit and investment activities:
 - (a) All deposit, repurchase and reverse repurchase agreements and investment transactions have been made in accordance with legal and contractual requirements.
 - (b) Disclosures of deposit and investment balances and risks in the financial statements are consistent with our understanding of the applicable laws regarding enforceability of any pledges of collateral.
 - (c) We understand that your audit does not represent an opinion regarding the enforceability of any collateral pledges.
- 20. With respect to any nonattest services you have provided us during the year, including preparation of the financial statements and related notes.
 - (a) We have designated a qualified management-level individual to be responsible and accountable for overseeing the nonattest services.
 - (b) We have established and monitored the performance of the nonattest services to ensure that they meet our objectives.
 - (c) We have made any and all decisions involving management functions with respect to the nonattest services and accept full responsibility for such decisions.
 - (d) We have evaluated the adequacy of the services performed and any findings that resulted.

Internal Audit 05/21/20 66 of 79

- 21. The financial statements disclose all significant estimates and material concentrations known to us. Significant estimates are estimates at the statement of net position which could change materially within the next year. Concentrations refer to volumes of business, revenues, available sources of supply, or markets for which events could occur which would significantly disrupt normal finances within the next year. Significant assumptions used by us in making accounting estimates, including those measured at fair value, are reasonable.
- 22. The fair values of financial and nonfinancial assets and liabilities, if any, recognized in the financial statements or disclosed in the notes thereto are reasonable estimates based on the methods and assumptions used. The methods and significant assumptions used result in measurements of fair value appropriate for financial statement recognition and disclosure purposes and have been applied consistently from period to period, taking into account any changes in circumstances. The significant assumptions appropriately reflect market participant assumptions.
- 23. The supplementary information required by the Governmental Accounting Standards Board, consisting of management's discussion and analysis and pension and other postemployment benefit information, has been prepared and is measured and presented in conformity with the applicable GASB pronouncements, and we acknowledge our responsibility for the information. The information contained therein is based on all facts, decisions and conditions currently known to us and is measured using the same methods and assumptions as were used in the preparation of the financial statements. We believe the significant assumptions underlying the measurement and/or presentation of the information are reasonable and appropriate. There has been no change from the preceding period in the methods of measurement and presentation.
- 24. With regard to supplementary information:
 - (a) We acknowledge our responsibility for the presentation of the supplementary information in accordance with the applicable criteria.
 - (b) We believe the supplementary information is fairly presented, both in form and content, in accordance with the applicable criteria.
 - (c) The methods of measurement and presentation of the supplementary information are unchanged from those used in the prior period.
 - (d) We believe the significant assumptions or interpretations underlying the measurement and/or presentation of the supplementary information are reasonable and appropriate.

Internal Audit 05/21/20 67 of 79

- (e) If the supplementary information is not presented with the audited financial statements, we acknowledge we will make the audited financial statements readily available to intended users of the supplementary information no later than the date such information and the related auditor's report are issued.
- 25. We have reviewed the actuarial assumptions applied to the Stations' other postemployment benefits (OPEB) plan in calculating the net OPEB liability, related expense and other components and have determined that those assumptions are reasonable.
- 26. Net position is properly recorded based on the provisions of GASB Statement 34, Basic Financial Statements – and Management's Discussion and Analysis – for State and Local Governments.
- 27. The Stations have restated the 2018 financial statements to correct an error. Management has provided you with all relevant information regarding the restatement. We are not aware of any other known matters that would require correction in the financial statements.

Devi Bala, Assistant Vice President, Business Service, University of Houston

Lisa Shumate, Associate Vice President and General Manager of Houston Public Media

Almarie Hopkins, Assistant Director of Business Operations

Internal Audit 05/21/20 68 of 79



Board of Directors Houston Public Media Foundation Houston, Texas

As part of our audit of the financial statements of Houston Public Media Foundation (HPMF), a discretely presented component unit of Houston Public Media, as of and for the year ended August 31, 2019, we wish to communicate the following to you.

Audit Scope and Results

Auditor's Responsibility Under Auditing Standards Generally Accepted in the United States of America

An audit performed in accordance with auditing standards generally accepted in the United States of America is designed to obtain reasonable, rather than absolute, assurance about the financial statements. In performing auditing procedures, we establish scopes of audit tests in relation to the financial statements taken as a whole. Our engagement does not include a detailed audit of every transaction. Our engagement letter more specifically describes our responsibilities.

These standards require communication of significant matters related to the financial statement audit that are relevant to the responsibilities of those charged with governance in overseeing the financial reporting process. Such matters are communicated in the remainder of this letter or have previously been communicated during other phases of the audit. The standards do not require the auditor to design procedures for the purpose of identifying other matters to be communicated with those charged with governance.

An audit of the financial statements does not relieve management or those charged with governance of their responsibilities. Our engagement letter more specifically describes your responsibilities.

Qualitative Aspects of Significant Accounting Policies and Practices

Significant Accounting Policies

HPMF's significant accounting policies are described in Note 2 of the audited financial statements of Houston Public Media (the Stations) as HPMF is a discretely presented component unit of the Stations.

Alternative Accounting Treatments

No matters are reportable.

Management Judgments and Accounting Estimates

No matters are reportable.



Board of Directors Houston Public Media Foundation Page 2

Financial Statement Disclosures

No matters are reportable.

Audit Adjustments

During the course of any audit, an auditor may propose adjustments to financial statement amounts. Management evaluates our proposals and records those adjustments which, in its judgment, are required to prevent the financial statements from being materially misstated. A misstatement is a difference between the amount, classification, presentation or disclosure of a reported financial statement item and that which is required for the item to be presented fairly in accordance with the applicable financial reporting framework. Some adjustments proposed were not recorded because their aggregate effect is not currently material; however, they involve areas in which adjustments in the future could be material, individually or in the aggregate.

Areas in which adjustments were proposed include:

- Proposed audit adjustments recorded:
 - Restricted available funds
 - o Beginning net position
- Proposed audit adjustments not recorded:
 - O Attached is a summary of uncorrected misstatements we aggregated during the current engagement and pertaining to the latest period presented that were determined by management to be immaterial, both individually and in the aggregate, but more than trivial to the financial statements as a whole.

Auditor's Judgments About the Quality of the HPMF's Accounting Principles

No matters are reportable.

Other Material Written Communication

Listed below is another material communication between management and us related to the audit:

• Management representation letter (attached)

Internal Control Over Financial Reporting

In planning and performing our audit of the financial statements of HPMF as of and for the year ended August 31, 2019, in accordance with auditing standards generally accepted in the United States of America, we considered HPMF's internal control over financial reporting (internal control) as a basis for designing our audit procedures for the purpose of expressing our opinion on the financial statements, but not for the purpose of expressing an opinion on the effectiveness of HPMF's internal control. Accordingly, we do not express an opinion on the effectiveness of HPMF's internal control.

Internal Audit 05/21/20 70 of 79

Board of Directors Houston Public Media Foundation Page 3

Our consideration of internal control was for the limited purpose described in the preceding paragraph and was not designed to identify all deficiencies in internal control that might be material weaknesses or significant deficiencies and, therefore, material weaknesses or significant deficiencies may exist that were not identified.

A deficiency in internal control exists when the design or operation of a control does not allow management or employees, in the normal course of performing their assigned functions, to prevent or detect and correct misstatements on a timely basis.

A material weakness is a deficiency, or a combination of deficiencies, in internal control, such that there is a reasonable possibility that a material misstatement of HPMF's financial statements will not be prevented or detected and corrected on a timely basis.

A significant deficiency is a deficiency, or combination of deficiencies, in internal control that is less severe than a material weakness, yet important enough to merit attention by those charged with governance.

We observed the following matters that we consider to be deficiencies.

Deficiencies

Audit Adjustments

As part of our audit procedures, we proposed several adjusting entries in order to properly account for restricted available funds and gain from endowment investments. We recommend internal accounting process be reviewed to determine what modifications, if any, should be made to existing processes and controls to capture and accurately record amounts so that adjustments necessary for accurate interim and annual financial statements are made. Existing processes should ensure that management timely review all reconciliations and supporting schedules associated with general ledger accounts impacted by these adjustments. Internal controls would be enhanced by documenting, through the utilization of a monthly closing checklist, the execution of these review processes.

This communication is intended solely for the information and use of management, the Board of Directors and others within HPMF, and is not intended to be, and should not be, used by anyone other than these specified parties.

March 10, 2020

BKD,LLP

Internal Audit 05/21/20 71 of 79

Houston Public Media (HPMF Only)

ATTACHMENT

This analysis and the attached "Schedule of Uncorrected Misstatements (Adjustments Passed)" reflect the effects on the financial statements if the uncorrected misstatements identified were corrected.

Discretely Presented Component Units (Government-Wide Statements)

QUANTITATIVE ANALYSIS

	Before		Subsequent to			
	Misstatements	Misstatements	Misstatements	% Change		
Current Assets	2,094,262	0	2,094,262	0.00%		
Non-Current Assets & Deferred Outflows	1,692,994	0	1,692,994	0.00%		
Current Liabilities	(289,901)	(119,117)	(409,018)	41.09%		
Non-Current Liabilities & Deferred Inflows	0	0	0	0.00%		
Current Ratio	7.22		5.12	-29.13%		
			•	•		
Total Assets & Deferred Outflows	3,787,256	0	3,787,256	0.00%		
Total Liabilities & Deferred Inflows	(289,901)	(119,117)	(409,018)	41.09%		
Total Net Position	(3,497,355)	119,117	(3,378,238)	-3.41%		
		-				
Operating Expenses	17,469,030	62,190	17,531,220	0.36%		
Nonoperating Income	(15,338)	202,869	187,531	-1322.66%		
Change in Net Position	1,544,966	265,059	1,810,025	17.16%		

Verify Debits and Credits have been entered correctly on the Menu-GA Tab

Internal Audit 05/21/20 72 of 79

Client: Houston Public Media (HPMF Only)

Period Ending: August 31, 2019

Governmental Activities (Government-Wide Statements)

SCHEDULE OF UNCORRECTED MISSTATEMENTS (ADJUSTMENTS PASSED)

			Assets & Deferred Outflows		Liabilities & Deferred Inflows					Net Effect on Fo	ollowing Year
		Factual (F), Judgmental (J) or	Current	Noncurrent	Current	Noncurrent	Operating Expenses	Nonoperating Income	Net Position	Change in Net Position	Net Position
Description	Financial Statement Line Item	Projected (P)	DR (CR)	DR (CR)	DR (CR)	DR (CR)	DR (CR)	DR (CR)	DR (CR)	DR (CR)	DR (CR)
			χ- /	χ- /	1-7	V- /	X- /	\- /	V- /		V- /
Accrual of August 2019 expenses		F	0	0	(119,117)	0	119,117	0	0	(119,117)	119,117
	Operating expenses						119,117			(119,117)	
	Accounts payable				(119,117)						119,117
Beginning net position for investment correction		F	0	0	0	0	0	91,832	(91,832)	0	0
IIIVOSTIICIT COITCCIOII	Gain from endowment							91,832		None	None
	Net position							21,002	(91,832)	None	None
				•	•				, ,		
Beginning net position for restricted available funds correction		F	0	0	0	0	0	111,037	(111,037)	0	0
	Other income							111,037		None	None
	Net position								(111,037)	None	None
Current year impact of accrual of		F									
the August 2018 marketing and licensing service fees from WGBH (Great Blue Hill)			0	0	0	0	(56,927)	0	56,927	0	0
	Operating expenses						(56,927)			None	None
	Net position								56,927	None	None
		 -				_					
Total passed adjustments		_ =	0	0	(119,117)	0	62,190	202,869	(145,942)	(119,117)	119,117
							Impact on Chang	e in Net Position	265,059		
							Impact on Net Po	sition	119,117		
									,		

Internal Audit 05/21/20 73 of 79

Houston Public Media Foundation



March 10, 2020

BKD, LLP Certified Public Accountants 2700 Post Oak Boulevard, Suite 1500 Houston, TX 77056

We are providing this letter in connection with your audits of our financial statements of Houston Public Media Foundation (the Foundation), a discretely presented component unit of Houston Public Media, as of and for the years ended August 31, 2019 and 2018. We confirm that we are responsible for the fair presentation of the financial statements in conformity with accounting principles generally accepted in the United States of America. We are also responsible for adopting sound accounting policies, establishing and maintaining effective internal control over financial reporting, operations and compliance, and preventing and detecting fraud.

Certain representations in this letter are described as being limited to matters that are material. Items are considered material, regardless of size, if they involve an omission or misstatement of accounting information that, in light of surrounding circumstances, makes it probable that the judgment of a reasonable person relying on the information would be changed or influenced by the omission or misstatement.

We confirm, to the best of our knowledge and belief, the following:

- 1. We have fulfilled our responsibilities, as set out in the terms of our engagement letter dated August 15, 2019, for the preparation and fair presentation of the financial statements in accordance with accounting principles generally accepted in the United States of America.
- We acknowledge our responsibility for the design, implementation and 2. maintenance of internal control relevant to the preparation and fair presentation of financial statements that are free from material misstatement, whether due to fraud or error.
- We acknowledge our responsibility for the design, implementation and 3. maintenance of internal control to prevent and detect fraud.

4343 Elgin Houston, TX 77204 713.748.8888 houstonpublicmedia.org

- 4. We have reviewed and approved a draft of the financial statements and related notes referred to above, which you prepared in connection with your audit of our financial statements. We acknowledge that we are responsible for the fair presentation of the financial statements and related notes.
- 5. We have provided you with:
 - (a) Access to all information of which we are aware that is relevant to the preparation and fair presentation of the financial statements such as records, documentation and other matters.
 - (b) Additional information that you have requested from us for the purpose of the audit.
 - (c) Unrestricted access to persons within the Foundation from whom you determined it necessary to obtain audit evidence.
 - (d) All minutes of meetings of the governing body held through the date of this letter.
 - (e) All significant contracts and grants.
- 6. All transactions have been recorded in the accounting records and are reflected in the financial statements.
- 7. We have informed you of all current risks of a material amount that are not adequately prevented or detected by Foundation procedures with respect to:
 - (a) Misappropriation of assets.
 - (b) Misrepresented or misstated assets, liabilities or net position.
- 8. We believe the effects of the uncorrected financial statement misstatements summarized in the attached schedule are immaterial, both individually and in the aggregate, to the financial statements taken as a whole.
- 9. We understand the potential penalties for failure to disclose reportable tax transactions to the taxing authorities and have fully disclosed to BKD any and all known reportable tax transactions.
- 10. We have no knowledge of any known or suspected:
 - (a) Fraudulent financial reporting or misappropriation of assets involving management or employees who have significant roles in internal control.
 - (b) Fraudulent financial reporting or misappropriation of assets involving others that could have a material effect on the financial statements.

Internal Audit 05/21/20 75 of 79

- 11. We have no knowledge of any allegations of fraud or suspected fraud affecting the Foundation received in communications from employees, customers, regulators, suppliers or others.
- 12. We have disclosed to you the identity of the Foundation's related parties and all the related party relationships and transactions of which we are aware. Related party relationships and transactions have been appropriately accounted for and disclosed in accordance with accounting principles generally accepted in the United States of America. We understand that the term related party refers to an affiliate; management, and members of their immediate families, subsidiaries accounted for by the equity method; and any other party with which the Foundation may deal if the Foundation can significantly influence, or be influenced by, the management or operating policies of the other. The term affiliate refers to a party that directly or indirectly controls, or is controlled by, or is under common control with, the Foundation.
- 13. Except as reflected in the financial statements, there are no:
 - (a) Plans or intentions that may materially affect carrying values or classifications of assets and liabilities.
 - (b) Material transactions omitted or improperly recorded in the financial records.
 - (c) Material gain/loss contingencies requiring accrual or disclosure, including those arising from environmental remediation obligations.
 - (d) Events occurring subsequent to the statement of net position date through the date of this letter requiring adjustment or disclosure in the financial statements.
 - (e) Agreements to purchase assets previously sold.
 - (f) Restrictions on cash balances or compensating balance agreements.
 - (g) Guarantees, whether written or oral, under which the Foundation is contingently liable.
- 14. We have disclosed to you all known instances of noncompliance or suspected noncompliance with laws and regulations whose effects should be considered when preparing financial statements.
- 15. We have no reason to believe the Foundation owes any penalties or payments under the Employer Shared Responsibility Provisions of the Patient Protection and Affordable Care Act nor have we received any correspondence from the IRS or other agencies indicating such payments may be due.

Internal Audit 05/21/20 76 of 79

- 16. We are not aware of any pending or threatened litigation or claims whose effects should be considered when preparing the financial statements. We have not sought or received attorney's services related to pending or threatened litigation or claims during or subsequent to the audit period. Also, we are not aware of any litigation or claims, pending or threatened, for which legal counsel should be sought.
- 17. Adequate provisions and allowances have been accrued for any material losses from uncollectible receivables, including pledges.
- 18. Except as disclosed in the financial statements, the Foundation has:
 - (a) Satisfactory title to all recorded assets, and they are not subject to any liens, pledges or other encumbrances.
 - (b) Complied with all aspects of contractual and grant agreements, for which noncompliance would materially affect the financial statements.
- 19. The financial statements disclose all significant estimates and material concentrations known to us. Significant estimates are estimates at the statement of net position date which could change materially within the next year. Concentrations refer to volumes of business, revenues, available sources of supply, or markets for which events <u>could</u> occur which would significantly disrupt normal finances within the next year. Significant assumptions used by us in making accounting estimates, including those measured at fair value, are reasonable.
- 20. The fair values of financial and nonfinancial assets and liabilities, if any, recognized in the financial statements or disclosed in the notes thereto are reasonable estimates based on the methods and assumptions used. The methods and significant assumptions used result in measurements of fair value appropriate for financial statement recognition and disclosure purposes and have been applied consistently from period to period, taking into account any changes in circumstances. The significant assumptions appropriately reflect market participant assumptions.
- 21. We have not been designated as a potentially responsible party (PRP or equivalent status) by the Environmental Protection Agency (EPA) or other cognizant regulatory agency with authority to enforce environmental laws and regulations.
- 22. With regard to deposit and investment activities:
 - (a) All deposits, repurchased, and reverse repurchase agreements and investment transactions have been made in accordance with legal and contractual requirements.

Internal Audit 05/21/20 77 of 79

- (b) Disclosure of deposit and investment balances and risks in the financial statements are consistent with our understanding of the applicable laws regarding enforceability of any collateral pledges.
- (c) We understand that your audit does not represent and opinion regarding the enforceability of any collateral pledges.
- 23. With respect to any nonattest services you have provided us during the year, including preparation of Federal Form 990 and preparation of the financial statements and related notes:
 - (a) We have designated a qualified management-level individual to be responsible and accountable for overseeing the nonattest services.
 - (b) We have established and monitored the performance of the nonattest services to ensure that they meet our objectives.
 - (c) We have made any and all decisions involving management functions with respect to the nonattest services and accept full responsibility for such decisions.
 - (d) We have evaluated the adequacy of the services performed and any findings that resulted.
- 24. We are an organization exempt from income tax under Section 501(c) of the Internal Revenue Code and a similar provision of state law and, except as disclosed in the financial statements, there are no activities that would jeopardize our tax-exempt status or subject us to income tax on unrelated business income or excise tax on prohibited transactions and events.
- 25. With regard to supplementary information:
 - (a) We acknowledge our responsibility for the presentation of the supplementary information in accordance with the applicable criteria.
 - (b) We believe the supplementary information is fairly presented, both in form and content, in accordance with the applicable criteria.
 - (c) The methods of measurement and presentation of the supplementary information are unchanged from those used in the prior period.
 - (d) We believe the significant assumptions or interpretations underlying the measurement and/or presentation of the supplementary information are reasonable and appropriate.

Internal Audit 05/21/20 78 of 79

- (e) If the supplementary information is not presented with the audited financial statements, we acknowledge we will make the audited financial statements readily available to intended users of the supplementary information no later than the date such information and the related auditor's report are issued.
- 26. Management has provided you with all relevant information regarding potential revision related to passed adjustments. We are not aware of any other known matters that would require correction in the financial statements.
- We have evaluated whether there are conditions or events known or reasonably knowable, considered in the aggregate, that raise substantial doubt about the Foundation's ability to continue as a going concern within one year of the date of this letter without consideration of potential mitigating effects of management's plans not yet fully implemented and concluded substantial does not exist.

Barrett Sides, Chairman of the Board of Directors

Lisa Shumate, Associate Vice President and General Manager of Houston Public Media

Almarie Hopkins, Assistant Director of Business Operations for Houston Public

Media

Internal Audit 05/21/20 79 of 79